

Operations and Intelligence Report INSPIRA HEALTH NETWORK

February 2015

BEST IN CLASS – INFORMATION SECURITY INTELLIGENCE AND OPERATIONS

Table of Contents

1. About This Report	3
2. Confidentiality	3
3. Scope of This Report	4
GLESEC Contracted Services 4. Executive Summary	
Risk Value	4
Attack Summary	
Geography	
Category Distribution Port Activity	
Known Threat Sources by Threat Type	
Vulnerability Summary	
Risk Distribution	16
5. Recommendations	19
6. Security Intelligence	29
Known Threat Source Information	
Bandwidth Information	40
Vulnerability Information	
7. Security Operations	53
8. Appendix 1 – Critical Attack Sources Information)	-
9. Appendix 2 – Top Scanners Blocked (WHOIS Info	•
10. Appendix 3 – Glossary of Terms	74

1. About This Report

The purpose of this document is to report on the "state" of security for your organization. It must be noted that GLESEC bases its information analysis on the systems under contract. The information generated by these systems is then aggregated, correlated and analyzed. The more complete the set of systems under contract the more accurate and complete the results will be. The report is organized to provide an executive summary with recommendations (as necessary or applicable) followed by more detailed information.

We at GLESEC believe information security is a holistic and dynamic process. This process requires on-going research and follow up. Holistic since no single "device" can provide the security necessary for an organization. Technology alone cannot provide the security necessary, but people that understand the operations and information generated by the security devices are a key to proper security. The process is dynamic since due to the nature of Internet security given the constant discovery of new security vulnerabilities and exploits, the proliferation of hacking tools that make it easier for script-kiddies with minimal knowledge to cause damage. The increase in malware, phishing, insider threats, espionage, organized crime, intellectual property theft, and hacktivism are the very cause of information security exposure and are most commonly driven by financial gain.

2. Confidentiality

GLESEC considers the confidentiality of client's information as a trade-secret. The information in this context is classified as:

- a) Client name and contact information
- b) System architecture, configuration, access methods and access control
- c) Security content

All the above information is kept secure to the extent in which GLESEC secures its own confidential information.

3. Scope of This Report GLESEC Contracted Services

MSS: Managed Security Service (full outsourcing)

Service	Manufacturer	Model	•	Service Expiration
MSS-APS	Radware	DefensePro 516 ODS2-S1 (Bridgeton)	01/01/16	01/01/16
MSS-APS	Radware	DefensePro 516 ODS2-S1 (Elmer)	01/01/16	01/01/16
MSS-VM	Beyond Security	AVDS	01/01/16	01/01/16

4. Executive Summary

This report corresponds to the period from February 1, 2015 to February 28, 2015.

Risk Value

To provide a way to quantify the risk of a Company, GLESEC introduces a definition for a metric value to capture the exposure risk that allow to evaluate the objective vulnerabilities and also the record of change over time. This procedure to qualify can be used to evaluate the ROI in the security measures we have implemented.

It is important to mention that this metric considers a median value for the vulnerabilities classified as "high", "medium" and "low", given them a value of 100% 50% and 10% to each, so the factor of the total number of system that are vulnerable.

This takes into consideration all of the vulnerabilities, but is important to point out that this values (100, 50 and 10) are arbitrary chosen by us, so this measure can in time change as we understand more of the risk involved. We can use this metric to evaluate the progress in time and to compare one over the other using a common amount set.

Total IP's Scanne	Total IP's Scanned IF			
72	72			
High	High Medium Low		Total	
1	32	162	195	
Risk	Value	0.111		
Vulnerabilitie	s Weighted	Sum	0.170	

According to the metrics: RV = 0.111

The following values are to clarify RV:


RV=1 Points to every IP address in the infrastructure that are susceptible to attacks RV=0 Points to no IP address in the infrastructure aret susceptible to attacks RV=0.1 Point to 1/10 IP address in the infrastructure that are susceptible to attacks

Attack Summary

Based on the information gathered from the DefensePros during this period **11,268,744** attacks on INSPIRA HEALTH NETWORK, **256,544** of which were considered critical were all stopped by the Radware devices.

INSPIRA HEALTH NETWORK receives an average of **10,747,043** total attacks and **375,990** critical attacks on a monthly basis which equates to an average of **151,790** total daily attacks and **5,310** critical daily attacks. As the graph illustrates total attack levels in relation to the previous report period totalled **18,716,096** total attacks and critical attacks in compared with a last period's total of **404,545**.

This statistical graph provides the count of critical and total attacks blocked per month calculated on a rolling 12 month period (Last 12 months)

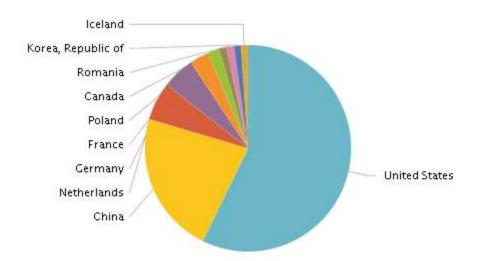


Comparison of previous month with month actual.

Description	January	February
Total Attack	18,716,096	11,268,744
Critical Attacks	404,545	256,544
Monthly attack average	9,937,984	10,747,043
Daily Attack Average	344,670	375,990
Monthly Critical attack average	135,659	151,790
Daily Critical Attack Average	4,705	5,310

Geography

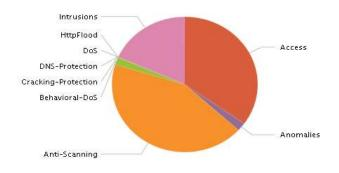
The vast majority of attacks on Inpira Health Network originated geographically from the following Top 10 countries: **United States, China, Netherlands, Germany, France, Poland, Canada, Romania, Republic of korea and Iceland** listed in order of frequency. The attacks that we observed are happening to companies all around the world. Geographic borders offer little or no protection against cyber-attacks, in fact just the opposite is true offering more opportunity for anyone to carry out an attack.



*Please view the Maps, and <u>Graph: Top 10 Attacking Countries Blocked</u>, <u>Graph: Top 10</u> <u>Attacking Countries Blocked by Attack Type</u>, <u>Graph: Top 10 Attacking Countries Blocked by</u> <u>Protocol</u> available in the Security Intelligence section of the report.

Category Distribution

Category distribution for this report period is illustrated and detailed below.



Scanning accounted for 43 % of attacks during this report period

Network-wide Anti-Scanning protections dropped enumeration attempts which otherwise thwart any effort for threat modelling, commonplace after the information gathering phase of a targeted or planned attack.

Intrusions accounted for 18 % of attacks during this report period

These include vulnerability-based threats such as: Worms and Botnets; Trojan horses and the creation of backdoors; Vendor-specific exploitation vulnerabilities in products e.g., Microsoft, Oracle; Exploitation of vulnerabilities in applications such as web, mail, VoIP, DNS, SQL; Spyware, Phishing, anonymizes.

Packet Anomalies accounted for 2 % of attacks during this report period

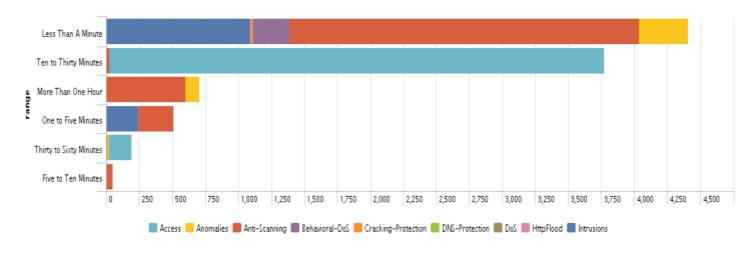
This anomalous traffic is usually caused by attacks or evasion tactics directed at the network devices such as firewalls in order to bypass their functions which if allowed to pass could permit scanning of the internal network or overloading the central processing unit of the device rendering it unusable and effectively causing a network bottleneck or DoS condition. They are also used as a method to collapse the underlying network infrastructure with packet crafting tools used by threat agents to interrupt services or distract security teams with volumetric attacks while more targeted attacks are directed at important assets to allow for data exfiltration. Packet Anomalies can also be caused by applications that do not adhere to RFC standards.

Access accounted for 34 % of attacks during this report period

Access category relates directly to blacklists configured by GLESEC on the DefensePro for known threat sources.

Duration

Attack duration for specific categories for this report period is illustrated below.



Bandwidth

Behavioral-DoS dropped **7.90 Gbps**, Access protection dropped **199.85 Gbps**, Intrusion protection dropped **425.37 Gbps** of total traffic, **32.60 Gbps** dropped by Packet Anomaly protection rules, Anti-Scanning protection dropped **23.07 Gbps**. A total of **689.03 Gbps** of malicious traffic was discarded this period.

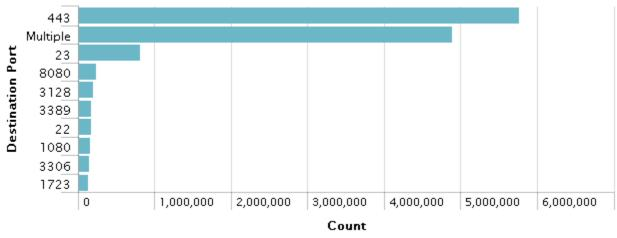
Category ‡	Gbps ‡	Mbps ‡
Intrusions	425.37	435574.47
Access	199.85	204646.61
Anomalies	32.60	33378.92
Anti-Scanning	23.07	23625.91
Behavioral-DoS	7.90	8087.85
DNS-Protection	0.21	218.70
DoS	0.03	26.74
Cracking-Protection	0.00	1.84
HttpFlood	0.00	0.00
Total Bandwidth in Gbps/Mbps	689.03	705561.04

*Please view the **Bandwidth Information**, and **Graph: Bandwidth by Blocked Threat Category** by Hour of Day and **Graph: Top Attacks Blocked by Bandwidth** and **Graph: Attack Categories Blocked by Bandwidth** available in the Security Intelligence section of the report.

Port Activity

The advanced intrusion detection and prevention capabilities offered by the DefensePro IPS NBA, DoS and Reputation Service provides maximum protection for network elements, hosts and applications. It is composed of different application-level protection features to prevent intrusion attempts such as worms, Trojan horses and single-bullet attacks, facilitating complete and high-speed cleansing of all malicious intrusions.

The DefensePro assisted in preventing attacks directed at network and server level which were directed at well-known port numbers: **80** (http), **1433** (ms-sql), **8080** (http-alt), **4500** (ipsec-nat-t), **443** (https), **5060** (sip), **23** (telnet), **22** (ssh), **3306** (mysql) in order of frequency for this report period.

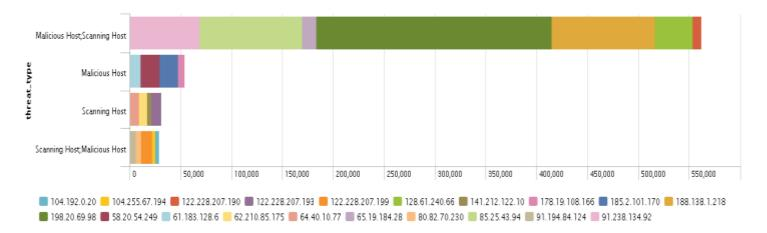


Port number information utilized is based on <u>IANA Service Name and Transport Protocol Port</u> <u>Number Registry</u> and additional outside sources are used to illustrate the relationship to commonly exploited attacks vectors.

*Please view the <u>Port Information</u>, and <u>Graph: Attacks Blocked by Destination Port</u> and <u>Graph:</u> <u>Top Probed Applications Blocked</u> available in the Security Intelligence section of the report.

Known Threat Sources by Threat Type

The attacks on INSPIRA HEALTH NETWORK are from known threat sources that have been compiled and correlated with attack source IPs gathered from the DefensePro attack logs and outside sources such honeypots, known malicious sources, vulnerability databases, relationships with CERT and CSIRT teams that GLESEC possesses, together with various other threat feeds.



11

Vulnerability Summary

The following network ranges for INSPIRA HEALTH NETWORK was scanned for vulnerabilities. **170.75.32.0/20 170.75.48.0/20**

A total of **72** hosts were scanned **47** of which were found to be vulnerable.

Vulnerabilities were detected for the following host IPs:

Vulnerable Hosts 🔅	High 😂	Medium 🔅	Low 🔅	Total 🗘
170.75.49.3	0	1	4	5
170.75.33.57	0	1	4	5
170.75.33.55	0	2	3	5
170.75.33.53	0	0	2	2
170.75.33.51	0	0	1	1
170.75.33.50	0	1	6	7
170.75.33.49	0	1	5	6
170.75.33.48	0	0	1	1
170.75.33.47	0	0	1	1
170.75.33.46	0	1	5	6
170.75.33.45	0	1	4	5
170.75.33.42	0	1	5	6
170.75.33.40	0	1	7	8
170.75.33.38	0	0	3	3
170.75.33.37	0	0	1	1
170.75.33.35	1	1	9	11
170.75.33.34	0	1	6	7
170.75.33.33	0	0	2	2
170.75.33.31	0	1	6	7
170.75.33.30	0	0	2	2

170.75.33.280145170.75.33.270145170.75.33.260011170.75.33.250145170.75.33.240279170.75.33.200167170.75.33.200156170.75.33.190156170.75.33.180033170.75.33.160123170.75.33.130134170.75.33.140134170.75.33.130134170.75.33.140134170.75.33.150134170.75.33.100011170.75.33.100011170.75.33.20011170.75.33.30011170.75.32.210011170.75.32.310011170.75.32.150055170.75.32.150011170.75.32.20011170.75.32.10011170.75.32.10011170.75.32.10011	170.75.33.29	0	5	4	9
170.75.33.26011170.75.33.250145170.75.33.240279170.75.33.230145170.75.33.200167170.75.33.190156170.75.33.180033170.75.33.160123170.75.33.150123170.75.33.140134170.75.33.130134170.75.33.100011170.75.33.100011170.75.33.100011170.75.33.100011170.75.33.100011170.75.33.100011170.75.33.100011170.75.32.100011170.75.32.150055170.75.32.100011170.75.32.210011170.75.32.220111170.75.32.210011170.75.32.220011170.75.32.220011170.75.32.220011	170.75.33.28	0	0	3	3
170.75.33.25 0 1 4 5 170.75.33.24 0 2 7 9 170.75.33.20 0 1 4 5 170.75.33.20 0 1 6 7 170.75.33.19 0 1 5 6 170.75.33.18 0 0 3 3 170.75.33.16 0 1 2 3 170.75.33.15 0 1 2 3 170.75.33.14 0 1 3 4 170.75.33.13 0 1 3 4 170.75.33.10 0 1 3 4 170.75.33.10 0 1 1 1 170.75.33.10 0 0 1 1 170.75.33.3 0 0 1 1 170.75.33.4 0 0 1 1 170.75.32.21 0 0 5 5 170.75.32.15 0 0 5 5 170.75.32.3 0 0 1	170.75.33.27	0	1	4	5
170.75.33.240279170.75.33.230145170.75.33.200167170.75.33.190156170.75.33.180033170.75.33.160123170.75.33.150123170.75.33.140134170.75.33.120134170.75.33.100011170.75.33.100011170.75.33.70033170.75.33.40077170.75.32.220156170.75.32.150011170.75.32.100011170.75.32.210011170.75.32.220111170.75.32.230011	170.75.33.26	0	0	1	1
170.75.33.230145170.75.33.200167170.75.33.190156170.75.33.180033170.75.33.160123170.75.33.150123170.75.33.140134170.75.33.130134170.75.33.140134170.75.33.120134170.75.33.100011170.75.33.100011170.75.33.100011170.75.33.100011170.75.33.100011170.75.32.220156170.75.32.150011170.75.32.100011170.75.32.20011170.75.32.20011170.75.32.100011170.75.32.20011	170.75.33.25	0	1	4	5
170.75.33.200167170.75.33.190156170.75.33.180033170.75.33.160123170.75.33.150123170.75.33.140134170.75.33.130134170.75.33.140134170.75.33.120134170.75.33.100011170.75.33.70033170.75.33.40077170.75.33.30011170.75.32.210011170.75.32.150011170.75.32.100011170.75.32.100011170.75.32.210011170.75.32.220011	170.75.33.24	0	2	7	9
170.75.33.190156170.75.33.180033170.75.33.160123170.75.33.150123170.75.33.140134170.75.33.130134170.75.33.120134170.75.33.100011170.75.33.100011170.75.33.70033170.75.33.40077170.75.33.30011170.75.32.210011170.75.32.150055170.75.32.100011170.75.32.100011170.75.32.210011170.75.32.220011170.75.32.220011	170.75.33.23	0	1	4	5
170.75.33.180033170.75.33.160123170.75.33.150123170.75.33.140134170.75.33.130134170.75.33.120134170.75.33.100011170.75.33.70011170.75.33.70033170.75.33.40077170.75.32.220156170.75.32.150011170.75.32.100011170.75.32.100011170.75.32.210011170.75.32.22011170.75.32.230011170.75.32.20011	170.75.33.20	0	1	6	7
170.75.33.16 0 1 2 3 170.75.33.15 0 1 2 3 170.75.33.14 0 1 3 4 170.75.33.13 0 1 3 4 170.75.33.13 0 1 3 4 170.75.33.12 0 1 3 4 170.75.33.10 0 0 1 1 170.75.33.10 0 0 1 1 170.75.33.10 0 0 1 1 170.75.33.10 0 0 1 1 170.75.33.7 0 0 3 3 170.75.33.4 0 0 1 1 170.75.32.21 0 0 1 1 170.75.32.15 0 0 1 1 170.75.32.3 0 0 1 1 170.75.32.2 0 0 1 1	170.75.33.19	0	1	5	6
170.75.33.150123170.75.33.140134170.75.33.130134170.75.33.120134170.75.33.100011170.75.33.80145170.75.33.70033170.75.33.40077170.75.32.210011170.75.32.150055170.75.32.30011170.75.32.30011170.75.32.210011170.75.32.210011170.75.32.210011170.75.32.210011170.75.32.210011170.75.32.220011	170.75.33.18	0	0	3	3
170.75.33.140134170.75.33.130134170.75.33.120134170.75.33.100011170.75.33.80145170.75.33.70033170.75.33.40077170.75.32.220156170.75.32.150011170.75.32.100011170.75.32.210011170.75.32.220111170.75.32.100011170.75.32.210011170.75.32.220111	170.75.33.16	0	1	2	3
170.75.33.130134170.75.33.120134170.75.33.100011170.75.33.80145170.75.33.70033170.75.33.40077170.75.33.30011170.75.32.210011170.75.32.150011170.75.32.30011170.75.32.100011170.75.32.210011170.75.32.30011	170.75.33.15	0	1	2	3
170.75.33.120134170.75.33.100011170.75.33.80145170.75.33.70033170.75.33.40077170.75.33.30011170.75.32.220156170.75.32.150011170.75.32.100011170.75.32.220111170.75.32.100011170.75.32.210011170.75.32.220011	170.75.33.14	0	1	3	4
170.75.33.100011170.75.33.80145170.75.33.70033170.75.33.40077170.75.33.30011170.75.32.220156170.75.32.150011170.75.32.100011170.75.32.30011170.75.32.30011	170.75.33.13	0	1	3	4
170.75.33.80145170.75.33.70033170.75.33.40077170.75.33.30011170.75.32.220156170.75.32.150011170.75.32.100011170.75.32.30011170.75.32.30011170.75.32.30011	170.75.33.12	0	1	3	4
170.75.33.70033170.75.33.40077170.75.33.30011170.75.32.220156170.75.32.210011170.75.32.150055170.75.32.100011170.75.32.210011170.75.32.100011170.75.32.230011	170.75.33.10	0	0	1	1
170.75.33.40077170.75.33.30011170.75.32.220156170.75.32.210011170.75.32.150055170.75.32.100011170.75.32.30011	170.75.33.8	0	1	4	5
170.75.33.30011170.75.32.220156170.75.32.210011170.75.32.150055170.75.32.100011170.75.32.30011170.75.32.20011	170.75.33.7	0	0	3	3
170.75.32.220156170.75.32.210011170.75.32.150055170.75.32.100011170.75.32.30011170.75.32.20011	170.75.33.4	0	0	7	7
170.75.32.210011170.75.32.150055170.75.32.100011170.75.32.30011170.75.32.20011	170.75.33.3	0	0	1	1
170.75.32.150055170.75.32.100011170.75.32.30011170.75.32.20011	170.75.32.22	0	1	5	6
170.75.32.100011170.75.32.30011170.75.32.20011	170.75.32.21	0	0	1	1
170.75.32.30011170.75.32.20011	170.75.32.15	0	0	5	5
170.75.32.2 0 0 1 1	170.75.32.10	0	0	1	1
	170.75.32.3	0	0	1	1
170.75.32.1 0 0 1 1	170.75.32.2	0	0	1	1
	170.75.32.1	0	0	1	1

Vulnerability –Current Month and Previous Month

A comparison of persistent vulnerabilities of the current month and previous month.

Vulnerable Host	Previous Month	Current Month
170.45.32.1	1	1
170.75.32.2	1	1
170.75.32.3	1	1
170.75.32.10	1	0
170.75.32.15	5	0
170.75.32.20	0	0
170.75.32.21	1	1
170.75.32.22	0	6
170.75.33.3	1	1
170.75.33.4	1	7
170.75.33.7	1	3
170.75.33.8	5	5
170.75.33.10	5	1
170.75.33.12	3	4
170.75.33.13	4	4
170.75.33.14	1	4
170.75.33.15	1	3
170.75.33.16	3	3
170.75.33.18	5	3
170.75.33.19	5	6
170.75.33.20	3	9
170.75.33.21	1	0
170.75.33.22	1	0
170.75.33.23	3	5
170.75.33.24	8	9
170.75.33.25	5	5
170.75.33.26	0	1

170.75.33.27	0	5
170.75.33.28	7	3
170.75.33.29	15	9
170.75.33.30	7	2
170.75.33.31	5	7
170.75.33.33	6	2
170.75.33.34	5	7
170.75.33.35	5	11
170.75.33.37	0	1
170.75.33.38	1	3
170.75.33.40	4	8
170.75.33.42	2	6
170.75.33.45	1	5
170.75.33.46	0	6
170.75.33.47	1	1
170.75.33.48	1	1
170.75.33.49	6	5
170.75.33.50	7	7
170.75.33.51	1	1
170.75.33.53	1	2
170.75.33.55	5	5
170.75.33.57	0	5
170.75.33.1	1	0
170.75.48.2	1	0
170.75.48.3	1	0
170.75.48.20	1	0
170.75.49.3	6	3

Please view <u>Recommendations</u> for more details.

Risk Distribution

Category distribution for this report period is illustrated and detailed below.

Based on the information gathered from the GLESEC Automated Vulnerability Detection System (AVDS) a total of **156 Vulnerabilities** were found which consisted of **0 High Risk Vulnerabilities**, **30 Medium Risk Vulnerabilities** and **13 Low Risk Vulnerabilities** during this period.

Scan Name 🌣	High 😂	Medium 🌣	Low 🌣	Total 🔅
IHN	1	32	162	195

High risk vulnerabilities accounted for 0.5 % of the discoveries during this report period

High are defined as being in one or more of the following categories: Backdoors, full Read/Write access to files, remote Command Execution, Potential Trojan Horses, or critical Information Disclosure (e.g. passwords).

Medium risk vulnerabilities accounted for 16 % of the discoveries during this report period

Medium describes vulnerabilities that either expose sensitive data, directory browsing and traversal, disclosure of security controls, facilitate unauthorized use of services or denial of service to an attacker.

Low risk vulnerabilities accounted for 83.5% of the discoveries during this report period

Low describes vulnerabilities that allow preliminary or sensitive information gathering for an attacker or pose risks that are not entirely security related but maybe used in social-engineering or similar attacks.

16

Vulnerability Categories

1	Preliminary Analysis	9	Firewalls	17	Network Devices
2	SMB/NetBIOS	10	SSH Servers	18	Malformed Packets
3	Simple Network Services		Mail Servers		Proxy Servers
4	Policy Checks	12	SQL Servers	20	Wireless AP
5	Web Servers	13	FTP Servers	21	Webmail Servers
6	RPC Services	14	Server Side Scripts	22	NFS Services
7	Backdoors	15	SNMP Services	23	Printers
8	Encryption and Authentication	16	DNS Servers		

Most frequent type of vulnerabilities.

The list bellow indicate your vulnerability most frequent:

<u>Web Servers</u> vulnerabilities are the most prevalent vulnerability category with **110** detected vulnerabilities followed by <u>Encryption and Authentication</u> with **75**, <u>Preliminary Analysis</u> with **6** for the report period.

Category 🜣	High 🌣	Medium 🌣	Low 🗧	Total 🔅
Web servers	0	9	101	110
Encryption and Authentication	0	23	52	75
Preliminary Analysis	0	0	6	6
Mail servers	0	0	2	2
Server Side Scripts	1	0	0	1
Simple Network services	0	0	1	1

Web Server vulnerabilities accounted for 56 % of the discoveries during this report period

Various high-profile hacking attacks have proven that web security remains the most critical issue to any business that conducts its operations online. Web servers are one of the most targeted public faces of an organization, because of the sensitive data they usually host. Securing a web server is as important as securing the website or web application itself and the network around it. If you have a secure web application and an insecure web server, or vice versa, it still puts your business at a huge risk. Your company's security is as strong as its weakest point.

Encryption and Authentication vulnerabilities accounted for 39 % of the discoveries during this report period

Authentication and encryption are two intertwined technologies that help to insure that your data remains secure. Authentication is the process of insuring that both ends of the connection are in fact who they say they are. This applies not only to the entity trying to access a service (such as an end user) but to the entity providing the service, as well (such as a file server or Web site). Encryption helps to insure that the information within a session is not compromised. This includes not only reading the information within a data stream, but altering it, as well. While authentication and encryption each has its own responsibilities in securing a communication session, maximum protection can only be achieved when the two are combined. For this reason, many security protocols contain both authentication and encryption specifications.

Preliminary Analysis vulnerabilities accounted for 3 % of the discoveries during this report period

Preliminary Analysis vulnerabilities are primarily information or service disclosures that can be gathered during footprinting/enumeration. Information disclosure is the unwanted exposure of private data. For example, a user views the contents of a table or file he or she is not authorized to open, or monitors data passed in plaintext over a network. Some examples of information disclosure vulnerabilities include the use of hidden form fields, comments embedded in Web pages that contain database connection strings and connection details, and weak exception handling that can lead to internal system level details being revealed to the client. Any of this information can be very useful to the attacker/threat agent.

5. Recommendations

GLESEC recommends for INSPIRA HEALTH NETWORK to address the following vulnerabilities assigned a <u>High Risk</u> by the GLESEC AVDS.

Systems Affected

170.75.33.35

Description

Ultra Electronics AEP Ultra Protect Multiple Vulnerabilities / Server Side Scripts

The remote host has Ultra Electronics AEP Ultra Protect installed and prone to multiple vulnerabilities. Multiple flaws are due to:

* The /preauth/login.cgi script not properly sanitizing user-supplied input to the 'realm' GET parameter

* The /preauth/login.cgi not properly sanitizing user input, specifically path traversal style attacks (e.g. '../') supplied via the 'realm' GET parameter

Manual Testing:

https://[target]/preauth/login.cgi?realm=../../../bin/

More Information:

http://www.exploit-db.com/exploits/34918 http://www.osvdb.org/112675 http://www.osvdb.org/112676 GLESEC recommends for INSPIRA HEALTH NETWORK to address the following vulnerabilities assigned a <u>Medium Risk</u> by the GLESEC AVDS.

Systems Affected

170.75.32.22, 170.75.33.8, 170.75.33.16, 170.75.33.19, 170.75.33.20, 170.75.33.24, 170.75.33.25, 170.75.33.27, 170.75.33.31, 170.75.33.34, 170.75.33.35, 170.75.33.40, 170.75.33.42, 170.75.33.45, 170.75.33.46, 170.75.33.49, 170.75.33.50, 170.75.33.55, 170 **Description**

Deprecated SSL Protocol Usage / Encryption and Authentication

The remote service accepts connections encrypted using SSLv2 and/or SSLv3, which reportedly suffers from several cryptographic flaws and has been deprecated for several years. An attacker may be able to exploit these issues to conduct man-in-the-middle attacks or decrypt communications between the affected service and clients.

Solution

Consult the application's documentation to disable SSL 2.0 and SSL 3.0, and use TLS 1.0 or newer.

Systems Affected

170.75.33.12, 170.75.33.13, 170.75.33.14, 170.75.33.24

Description

Microsoft IIS Tilde Character Information Disclosure Vulnerability / Web servers

The remote host has Microsoft IIS installed and prone to information disclosure vulnerability. Microsoft IIS fails to validate a specially crafted GET request having a '~' tilde character, which allows to disclose all short-names of folders and files having 4 letters extensions.

170.75.33.12:

File/Folder name found on server starting with letter(s): aspnet

170.75.33.13:

File/Folder name found on server starting with letter(s): aspnet

170.75.33.14:

File/Folder name found on server starting with letter(s): aspnet

170.75.33.24:

File/Folder name found on server starting with letter(s): app

Impact

Successful exploitation will let the remote attackers to obtain sensitive information that could aid in further attacks.

Solution

http://code.google.com/p/iis-shortname-scanner-poc http://soroush.secproject.com/downloadable/iis_tilde_shortname_disclosure.txt http://soroush.secproject.com/downloadable/microsoft_iis_tilde_character_vulnerability_fea ture.pdf http://www.exploit-db.com/exploits/19525

Systems Affected

170.75.33.29

Description

Apache Connection Blocking DoS / Web Servers

The remote web server appears to be running a version of Apache that is less that 2.0.49 or 1.3.31. These versions are vulnerable to a denial of service attack where a remote attacker can block new connections to the server by connecting to a listening socket on a rarely accessed port.

Solution

Upgrade to Apache version 2.0.49, version 1.3.31 or newer.

Systems Affected

170.75.33.29

Description

Apache Input Header Folding and mod ssl ssl io filter cleanup DoS / Web Servers

There is denial of service in Apache HTTPd version 2.0.x by sending a specially crafted HTTP request. It is possible to consume arbitrary amount of memory. On 64 bit systems with more than 4GB virtual memory this may lead to heap based buffer overflow.

Solution

Upgrade to Apache version 2.0.50 or newer.

Description

SSL Suites Weak Ciphers / Encryption and Authentication

The remote host supports the use of SSL ciphers that offer either weak encryption or no encryption at all.

170.75.33.55:

Here is the list of weak SSL ciphers supported by the remote server:

- * Null Ciphers (no encryption)
- * SSLv3 NULL-SHA Kx=RSA Au=RSA Enc=None Mac=SHA1
- * TLSv1 NULL-SHA Kx=RSA Au=RSA Enc=None Mac=SHA1

The fields above are:

- * {OpenSSL ciphername}
- * Kx={key exchange}
- * Au={authentication}
- * Enc={symmetric encryption method}
- * Mac={message authentication code}
- * {export flag}

Solution

Reconfigure your SSL package to reject the use of weak ciphers.

Systems Affected

170.75.33.29

Description

Apache Running Version Prior to 2.0.63 / Web Servers

Multiple vulnerabilities have been discovered in Apache:

* The date handling code in modules/proxy/proxy_util.c (mod_proxy) in Apache 2.3.0, when using a threaded MPM, allows remote origin servers to cause a denial of service (caching forward proxy process crash) via crafted date headers that trigger a buffer over-read.

* Cross-site scripting (XSS) vulnerability in the (1) mod_imap module in the Apache HTTP Server 1.3.0 through 1.3.39 and 2.0.35 through 2.0.61 and the (2) mod_imagemap module in the Apache HTTP Server 2.2.0 through 2.2.6 allows remote attackers to inject arbitrary web script or HTML via unspecified vectors.

* Cross-site scripting (XSS) vulnerability in mod_status in the Apache HTTP Server 2.2.0 through 2.2.6, 2.0.35 through 2.0.61, and 1.3.2 through 1.3.39, when the server-status page is enabled, allows remote attackers to inject arbitrary web script or HTML via unspecified vectors.

* mod_proxy_ftp in Apache 2.2.x before 2.2.7-dev, 2.0.x before 2.0.62-dev, and 1.3.x before 1.3.40-dev does not define a charset, which allows remote attackers to conduct cross-site scripting (XSS) attacks using UTF-7 encoding.== Apache Running Version Prior to 2.0.59 ==

Off-by-one error in the Idap scheme handling in the Rewrite module (mod_rewrite) in Apache 1.3 from 1.3.28, 2.0.46 and other versions before 2.0.59, and 2.2, when RewriteEngine is enabled, allows remote attackers to cause a denial of service (application crash) and possibly execute arbitrary code via crafted URLs that are not properly handled using certain rewrite rules.

== Apache Running Version Prior to 2.0.55 ==

Two security vulnerabilities have been discovered in Apache:

* The byte-range filter in Apache 2.0 before 2.0.54 allows remote attackers to cause a denial of service (memory consumption) via an HTTP header with a large Range field.

* Memory leak in the worker MPM (worker.c) for Apache 2, in certain circumstances, allows remote attackers to cause a denial of service (memory consumption) via aborted connections, which prevents the memory for the transaction pool from being reused for other connections.

Solution

Upgrade to Apache version 2.0.63 or newer.

GLESEC recommends for INSPIRA HEALTH NETWORK to address the following vulnerabilities assigned a Low Risk by the GLESEC AVDS.

Systems Affected

170.75.32.10

Description

<u>ICMP Timestamp Request / Preliminary Analysis</u> The remote host answers to an ICMP timestamp request. This allows an attacker to know the time and date on your host.

Impact

This may help attackers to defeat time based authentications schemes.

Solution

See solution provided at: <u>http://www.beyondsecurity.com/faq/questions/54/how-can-i-mitigate-icmp-timestamp</u>

Systems Affected

170.75.32.21, 170.75.32.22, 170.75.33.3, 170.75.33.7, 170.75.33.8, 170.75.33.12, 170.75.33.19, 170.75.33.13, 170.75.33.14, 170.75.33.18, 170.75.33.20, 170.75.33.24, 170.75.33.25, 170.75.33.26, 170.75.33.27, 170.75.33.28, 170.75.33.29, 170.75.33.30, 170.75.33.31, 170.75.33.34, 170.75.33.35, 170.75.33.37, 170.75.33.38, 170.75.33.40, 170.75.33.42, 170.75.33.45, 170.75.33.46, 170.75.33.48, 170.75.33.49, 170.75.33.50, 170.75.33.51, 170.75.33.55, 170.75.49.3

Description

HTTP Packet Inspection / Web servers

This test gives some information about the remote HTTP protocol - the version used, whether HTTP Keep-Alive and HTTP pipelining are enabled, etc.

Systems Affected

170.75.33.8, 170.75.33.19, 170.75.33.24, 170.75.33.40

Description

IIS Allows BASIC and/or NTLM Authentication / Web servers

The remote host appears to be running a version of IIS which allows remote users to determine which authentication schemes are required for confidential webpages. That is, by requesting valid webpages with purposely invalid credentials, you can ascertain whether or not the authentication scheme is in use. This can be used for brute-force attacks against known UserIDs.

Solution

Follow this procedure:

- 1. Open Internet Information Service Manager
- 2. Choose the server
- 3. Choose master properties
- 4. Choose WWW Service
- 5. Choose Edit
- 6. Choose Directory Security
- 7. Under Anonymous access, choose edit
- 8. Deselect Integrated Windows Authentication

Systems Affected

170.75.33.7, 170.75.33.12, 170.75.33.13, 170.75.33.14, 170.75.33.18 170.75.3.20, 170.75.33.29, 170.75.33.30, 170.75.33.31, 170.75.33.34, 170.75.33.38, 170.75.33.49, 170.75.33.50

Description

IIS Content-Location HTTP Header / Web Servers

By default, in Internet Information Server (IIS), the Content-Location references the IP address of the server rather than the Fully Qualified Domain Name (FQDN) or Hostname.

This header may expose internal IP addresses that are usually hidden or masked behind a Network Address Translation (NAT) Firewall or proxy server.

Solution

See solution provided at: http://support.microsoft.com/kb/218180

Systems Affected

170.75.33.12, 170.75.33.13, 170.75.33.14, 170.75.33.24, 170.75.33.27, 170.75.33.29, 170.75.33.302, 170.75.33.38, 170.75.33.42, 170.75.33.46

Description

Directory Scanner / Web Servers

This is usually not a security vulnerability, only an information gathering. Nevertheless, you should manually inspect these directories to ensure that they are in compliance with accepted security standards.

Solution

Check if those directories contain any sensitive information, if they do, prevent unauthorized access to them.

Systems Affected

170.75.33.4, 170.75.33.53

Description

<u>SSL Certificate Expiry / Encryption and Authentication</u> The remote SMTP service supports the use of the 'STARTTLS' command to switch from a plaintext to an encrypted communications channel.

More Information

http://en.wikipedia.org/wiki/STARTTLS

http://tools.ietf.org/html/rfc2487

Systems Affected

170.75.33.19, 170.75.33.25, 170.75.33.28, 170.75.33.40, 170.75.33.42

Description

Web Application Firewall Detection / Web Servers

By analysing error codes and messages returned from some web queries, we are able to determine that the remote web server is protected by a web application firewall.

Such protection may disrupt scan results. Countermeasures have been taken to make the scan as reliable as possible.

170.75.33.19:
The site lyncweb.sjhs.com is behind a ISA-Server
170.75.33.25:
The site autodiscover.sjhs.com is behind a ISA-Server
170.75.33.28:
The site im.sjhs.com is behind a ISA-Server
170.75.33.40:
The site webdocs.ihn.org is behind a ISA-Server
170.75.33.42:
The site umhpacs.ihn.org is behind a ISA-Server

Solution

To get a more comprehensive set of scan results, either whitelist the scanner's IP address or scan from an unprotected location.

GLESEC recommends "Implementing the First Five Quick Wins" based on the Twenty Critical Security Controls for Effective Cyber Defense, Version 4.1 that were formulated as a joint effort from the NSA, US Cert, DoD JTF-GNO, the Department of Energy Nuclear Laboratories, Department of State, DoD Cyber Crime Center plus the top commercial forensics experts and pen testers that serve the banking and critical infrastructure communities. These are readily available from GLESEC which has provided the following link: Top 20 Critical Security Controls The Critical Controls represent the biggest bang for the buck to protect your organization against real security threats. Within Critical Controls 2-4 are five "quick wins." These are subcontrols that have the most immediate impact on preventing the advanced targeted attacks that have penetrated existing controls and compromised critical systems at thousands of organizations.

The five quick wins are:

- a) Application white listing (in CSC2)
- b) Using common, secure configurations (in CSC3)
- c) Patch application software within 48 hours (in CSC4)
- d) Patch systems software within 48 hours (CSC4)
- e) Reduce the number of users with administrative privileges (in CSC3 and CSC12)

6. Security Intelligence

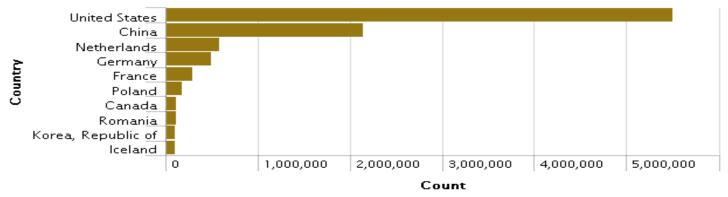
The purpose of this section is to highlight intelligence gathered from the devices under contract as well as outside sources such honeypots, known malicious sources, vulnerability databases, relationships with CERT and CSIRT teams that GLESEC possesses, together with various other threat feeds.

The vast majority of attacks on **INSPIRA HEALTH NETWORK** originated geographically from the following Top 10 countries: **United States, China, Netherlands, Germany, France, Poland, Canada, Romania, Republic of korea and Iceland** listed in order of frequency. The attacks that we observed are happening to companies all around the world. Some results do not include location information that allows map plotting.



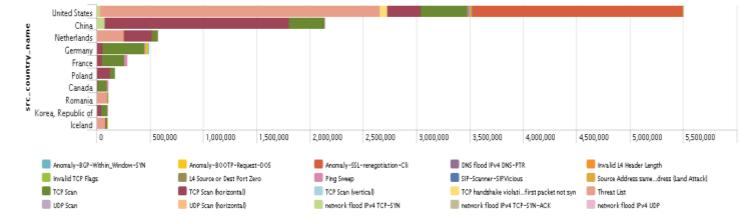
Graph: Top 10 Attacking Countries Blocked

This report provides the count of total attacks blocked by country



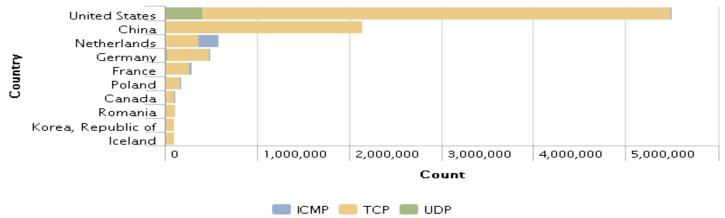
Graph: Top 10 Attacking Countries Blocked by Attack Type

This report provides the count of total attacks types blocked by country



Graph: Top 10 Attacking Countries Blocked by Protocol

This report provides the count of attack protocols blocked by country



Graph: Attacks Types Blocked by Week

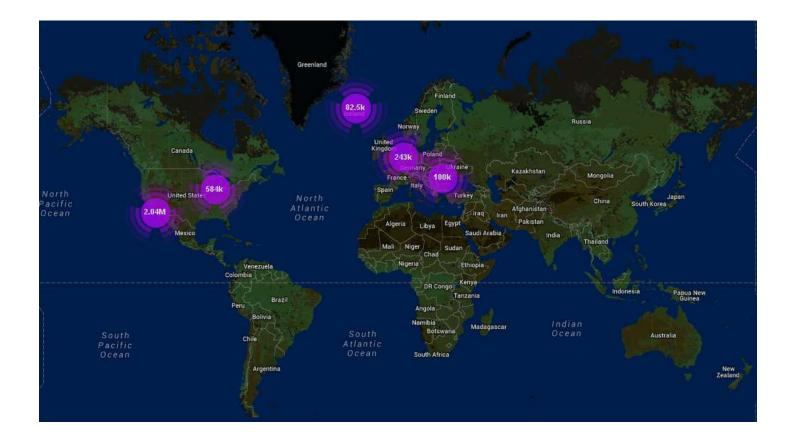


This report provides the count of attacks blocked by week

Known Threat Source Information

796,367 attacks on **INSPIRA HEALTH NETWORK** are from known threat sources that have been compiled and correlated with attack source IPs gathered from the DefensePro attack logs and outside sources such honeypots, known malicious sources, vulnerability databases, relationships with CERT and CSIRT teams that GLESEC possesses, together with various other threat feeds.

2,047 attacks on **INSPIRA HEALTH NETWORK** from the DNS Blacklist obtained by correlating values from the Project Honey Pot Database. Some results do not include location information that allows map plotting.

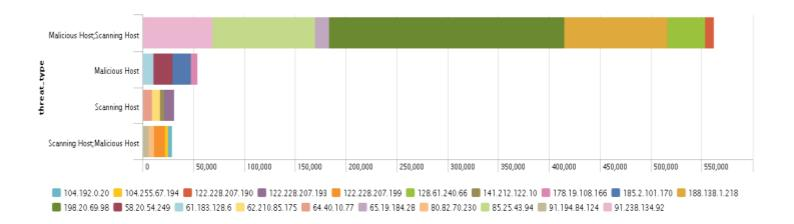


Map of geographic distribution of **800,473** The attacks on **INSPIRA HEALTH NETWORK** from known threat sources obtained by correlating values from AlienVault Labs; Emerging Threats; Zeus, Spyeye, and Palevo Tracker. Some results do not include location information that allows map plotting.



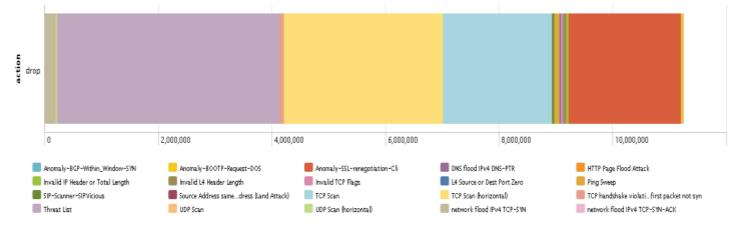
Graph: Known Threat Sources by Threat Type

This report provides the Top 20 known threat sources by IP and their respective infringing threat type.



Graph: Attacks Denied

This report provides the count of total denied attacks along with network security rule.



Port Information

Port Information: Port 80 (http), Port 1443 (ms-sql), Port 8080 (https-alt), Port 3306 (mysql)

Commonly scanned in order to attack web servers. SQL injection is currently the most common form of web site attack in that web forms are very common, often they are not coded properly and the hacking tools used to find weaknesses and take advantage of them are commonly available online. This kind of exploit is easy enough to accomplish that even inexperienced hackers can accomplish mischief. However, in the hands of the very skilled hacker, a web code weakness can reveal root level access of web servers and from there attacks on other networked servers can be accomplished. Structured Query Language (SQL) is the nearly universal language of databases that allows the storage, manipulation, and retrieval of data. Databases that use SQL include MS SQL Server, MySQL, Oracle, PostgreSQL, MongoDB, Access and Filemaker Pro and these databases are equally subject to SQL injection attack. Web based forms must allow some access to your database to allow entry of data and a response, so this kind of attack bypasses firewalls and endpoint defenses. Any web form, even a simple logon form or search box, might provide access to your data by means of SQL injection if coded incorrectly.

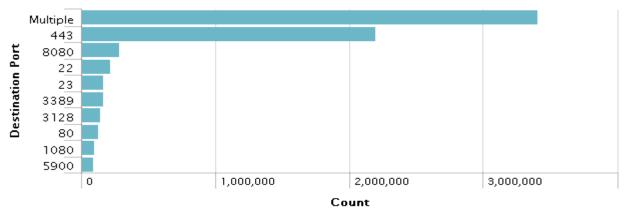
OWASP Top 10 for 2013 lists A1-Injection as the greatest threat and defines this category as:

Injection flaws, such as SQL, OS, and LDAP injection occur when untrusted data is sent to an interpreter as part of a command or query. The attacker's hostile data can trick the interpreter into executing unintended commands or accessing data without proper authorization.

A SQL injection attack consists of insertion or "injection" of a SQL query via the input data from the client to the application. A successful SQL injection exploit can read sensitive data from the database, modify database data (Insert/Update/Delete), execute administration operations on the database (such as shutdown the DBMS), recover the content of a given file present on the DBMS file system and in some cases issue commands to the operating system. SQL injection attacks are a type of injection attack, in which SQL commands are injected into data-plane input in order to effect the execution of predefined SQL commands.

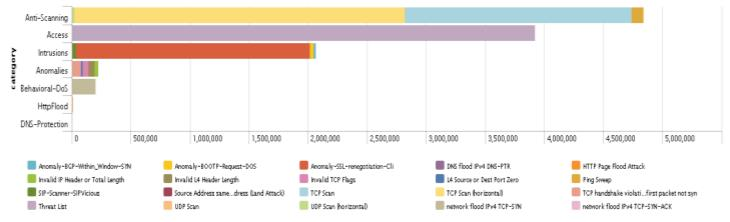
Graph: Attacks Blocked by Destination Port

This report provides information on the total number of attacks blocked that were attempted on which port and for how many times.



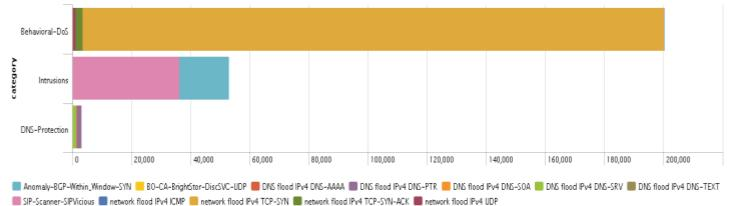
Graph: Attacks Blocked By Threat Category

This report lists the attacks blocked per Attack Category, listing the attack name.



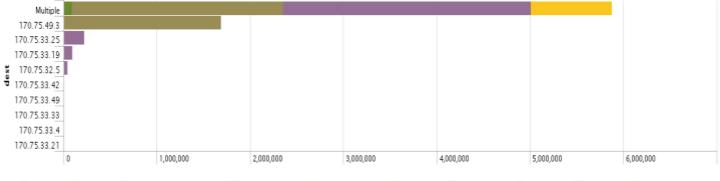
Graph: Critical Attacks Blocked

This report provides Critical Attacks information, attack name, network security rule along with the number of times the attack was launched.



Graph: Top Attacked Destinations Blocked

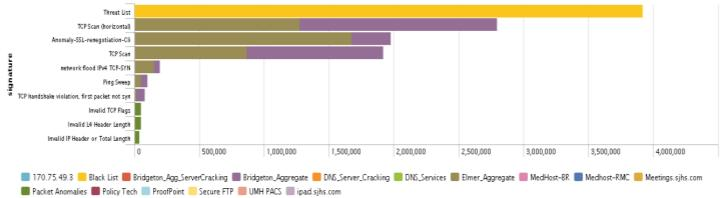
This report provides information on the system IPs, which were the destination of the attacks for most number of times along with the network security rule.



170.75.49.3 Black List
 Bridgeton_Agg_ServerCracking
 Bridgeton_Aggregate
 Not Server_Cracking
 DNS_Server_Cracking
 DNS_Services
 Elmer_Aggregate
 MedHost-8R
 Medhost-RMC
 Meetings.sjhs.com
 Packet Anomalies
 Policy Tech
 ProofPoint
 Secure FTP
 UMH PACS
 ipad.sjhs.com

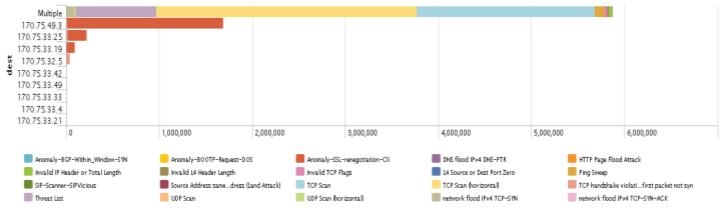
Graph: Top Attacks Blocked

This report provides information on the Top Attacks Blocked, the attack name, network security rule and the total number of attacks blocked with this combination.



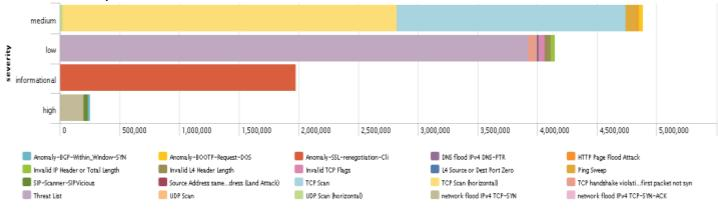
Graph: Top Attacks Blocked by Destination

This report provides information on the top attacks targeted at destinations that were blocked on the DP IPS. In this report the destination on which the attack was targeted, attack name, and count are shown.



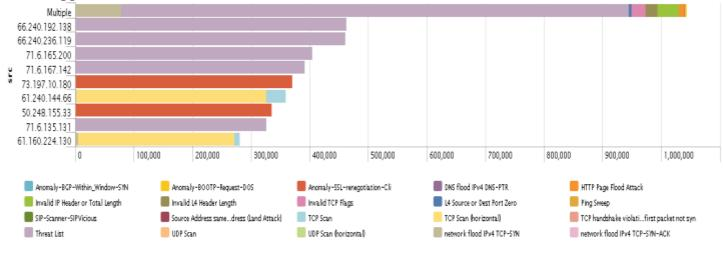
Graph: Top Attacks Blocked By Risk

This report provides information on the attacks, which were blocked on DP IPS based on their risk. In this report the risk of the attack and attack name are shown.



Graph: Top Attacks Blocked by Source

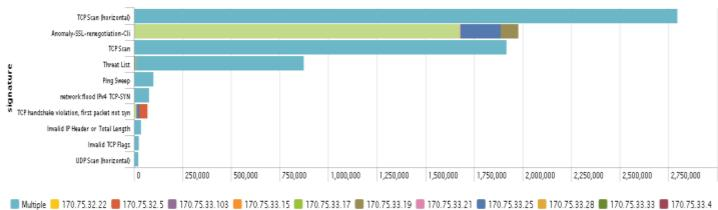
This report provides information on the top attacks blocked, categorized by attacks for each source that was the source of attacks along with the attack name and the number of attacks that triggered with this combination.



NOTE: See Appendix 1 – Critical Attack Sources (WHOIS Information)

Graph: Top Destinations by Attacks Blocked

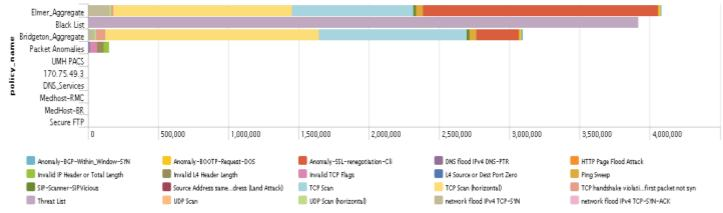
This report provides information on the attacks attempted for the most number of times on the destination protected system IPs.



170.75.33.40

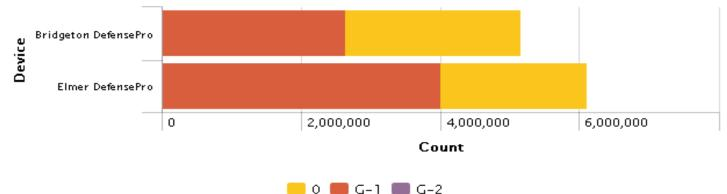
Graph: Attacks Blocked by Network Security Rule

This report lists the attacks per network security rule, listing the attack name.



Graph: Attacks Blocked by Physical Port (per single IPS device)

This report lists the attacks per physical port.



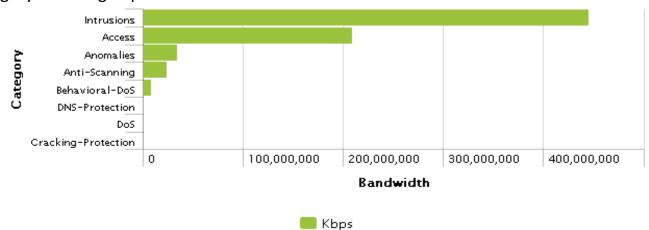
Bandwidth Information

Behavioral-DoS dropped **7.90 Gbps**, Access protection dropped **199.85 Gbps**, Intrusion protection dropped **425.37 Gbps** of total traffic, **32.60 Gbps** dropped by Packet Anomaly protection rules, Anti-Scanning protection dropped **23.07 Gbps**. A total of **689.03 Gbps** of malicious traffic was discarded this period.

Category 🗧	Gbps ‡	Mbps ‡
Intrusions	425.37	435574.47
Access	199.85	204646.61
Anomalies	32.60	33378.92
Anti-Scanning	23.07	23625.91
Behavioral-DoS	7.90	8087.85
DNS-Protection	0.21	218.70
DoS	0.03	26.74
Cracking-Protection	0.00	1.84
HttpFlood	0.00	0.00
Total Bandwidth in Gbps/Mbps	689.03	705561.04

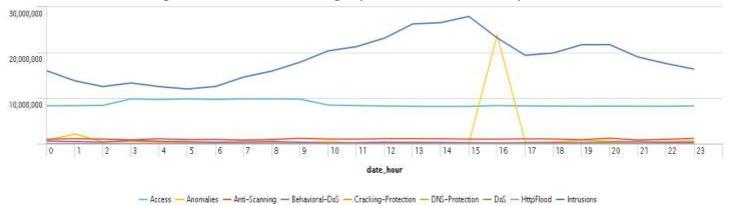
Graph: Attack Categories Blocked by Bandwidth

This report shows the attack categories based on the BW of the attacks sharing the same category including Kbps.



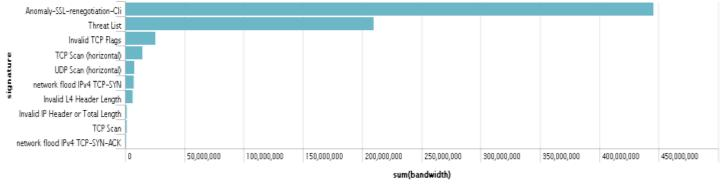
Graph: Bandwidth by Blocked Threat Category by Hour of Day

This report shows the most bandwidth consuming threat categories based on the bandwidth of the attacks sharing the same threat category for each hour of day.



Graph: Top Attacks Blocked by Bandwidth

This report shows the most bandwidth consuming attacks based on the BW of the attack including Kbits.



📒 sum(bandwidth)

Scanning Information

Map of geographic distribution of **4,841,286** attacks on **INSPIRA HEALTH NETWORK** from scanning sources. Some results do not include location information that allows map plotting.



Network-wide Anti Scanning protections dropped enumeration attempts which otherwise thwart any effort for threat modeling, commonplace after the information gathering phase of a targeted or planned attack.

We have included some of the most important ports scanned this period which tend to be exploited frequently by attackers. **Port Information:** Port **80** (http), Port **443** (http-alt)

Commonly scanned in order to attack web servers. SQL injection is currently the most common form of web site attack in that web forms are very common, often they are not coded properly and the hacking tools used to find weaknesses and take advantage of them are commonly available online. This kind of exploit is easy enough to accomplish that even inexperienced hackers can accomplish mischief. However, in the hands of the very skilled hacker, a web code weakness can reveal root level access of web servers and from there attacks on other networked servers can be accomplished. Structured Query Language (SQL) is the nearly universal language of databases that allows the storage, manipulation, and retrieval of data. Databases that use SQL include MS SQL Server, MySQL, Oracle, PostgreSQL, MongoDB, Access and Filemaker Pro and these databases are equally subject to SQL injection attack.

Web based forms must allow some access to your database to allow entry of data and a response, so this kind of attack bypasses firewalls and endpoint defenses. Any web form, even a simple logon form or search box, might provide access to your data by means of SQL injection if coded incorrectly.

Port Information: Port 1433 (ms-sql-s), 3306 (mysql)

OWASP Top 10 for 2013 lists A1-Injection as the greatest threat and defines this category as: Injection flaws, such as SQL, OS, and LDAP injection occur when untrusted data is sent to an interpreter as part of a command or query. The attacker's hostile data can trick the interpreter into executing unintended commands or accessing data without proper authorization.

A SQL injection attack consists of insertion or "injection" of a SQL query via the input data from the client to the application. A successful SQL injection exploit can read sensitive data from the database, modify database data (Insert/Update/Delete), execute administration operations on the database (such as shutdown the DBMS), recover the content of a given file present on the DBMS file system and in some cases issue commands to the operating system. SQL injection attacks are a type of injection attack, in which SQL commands are injected into data-plane input in order to effect the execution of predefined SQL commands.

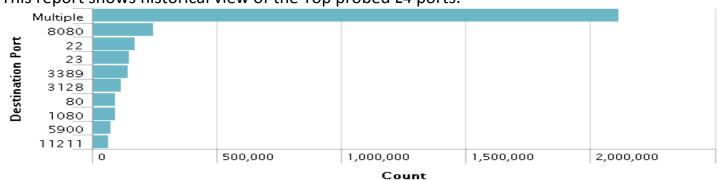
Port Information: Port 23 (telnet), 22 (ssh)

This port is commonly bruteforced for default administrative accounts which usually provide access to network and communications equipment.

Port Information: Port 5060 (sip)

The default gateway commonly associated with the SIP (Session Initiation Protocol) is the system port 5060. This communication portal supports the signaling protocol which is widely deployed for setting up (including tearing down) of sessions involving multimedia communication like video calls, voice calls and even VoIP (Voice over Internet Protocol). Threat actors commonly seek out these servers to comandeer the service in order to make free calls to countries of their choice or use them to carry out phone scams.

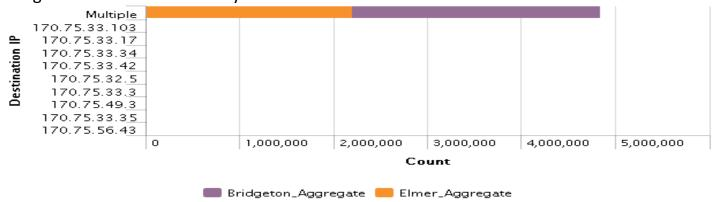
Graph: Top Probed Applications Blocked



This report shows historical view of the Top probed L4 ports.

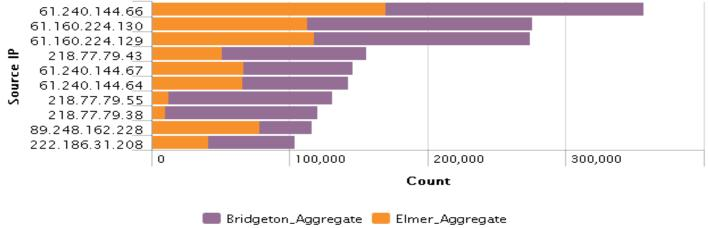
Graph: Top Probed IP Addresses Blocked

This report shows historical view of the Top probed IP addresses that were being scanned along with the network security rule.



Graph: Top Scanners Blocked (Source IP Addressed)

This report shows historical view of the Top source IP addresses that have scanned the network by network scanning activities along with the network security rule.



NOTE: See Appendix 2 – Top Scanners Blocked (Source IP Addressed)

Vulnerability Management

It is important to establish a vulnerability management program as part of the information security strategy because soon after new vulnerabilities are discovered and reported by security researchers or vendors, attackers engineer exploit code and then launch that code against targets of interest. Any significant delays in finding or fixing software with dangerous vulnerabilities provides ample opportunity for persistent attackers to break through, gaining control over the vulnerable machines and getting access to the sensitive data they contain. Organizations that do not scan for vulnerabilities and proactively address discovered flaws face a significant likelihood of having their systems compromised.

The GLESEC AVDS Management System platform performs a security mapping of your organization network, runs tests on everything the speaks IP, and accurately evaluates the presence of vulnerabilities.

Many of the vulnerabilities will provide CVE data. CVE (Common

Vulnerabilities and Exposures) is a list of information security exposures and vulnerabilities sponsored by US-CERT and maintained by the MITRE Corporation. The CVE mission is to provide standard names for all publicly known security exposures as well as standard definitions for security terms. The CVE can be searched online at <u>http://nvd.nist.gov/</u>.

Vulnerability Score

The score of a vulnerability is determined by its risk factor; High, Medium or Low, as well as its value in the Common Vulnerability Scoring System (CVSS). The CVSS "base score" represents the innate risk characteristic of each vulnerability. CVSS is a vulnerability scoring system designed to provide an open and standardized method for rating IT vulnerabilities. CVSS helps organizations prioritize and coordinate a joint response to security vulnerabilities by communicating the base, temporal and environmental properties of each vulnerability. In addition to numeric scores, the CVSS provides severity rankings of High, Medium, and Low but these qualitative rankings are simply mapped from the numeric CVSS scores. Vulnerabilities are labelled as:

- a) Low risk if they have a CVSS base score of 0.0 3.9
- b) Medium risk if they have a CVSS base score of 4.0 6.9
- c) High risk if they have a CVSS base score of 7.0 10.0

Vulnerabilities in the report are classified into 3 risk categories: high, medium or low.

High Risk

Describes vulnerabilities that can allow an attacker to gain elevated privileges, remote command execution, full read/write access, or critical information disclosure (e.g. passwords, hashes) on a vulnerable machine and should be addressed as top priority.

Medium Risk

Describes vulnerabilities that either expose sensitive data, directory browsing and traversal, disclosure of security controls, facilitate unauthorized use of services or denial of service to an attacker.

Low Risk

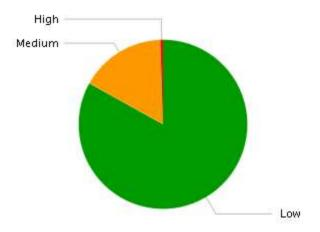
Describes vulnerabilities that allow preliminary or sensitive information gathering for an attacker or pose risks that are not entirely security related but maybe used in social-engineering or similar attacks.

Vulnerability Information

We can observe that Intrusions (known attack signatures), HTTP Flood and Web Scanning attempts are targeting Web Servers and are being dropped by the DefensePro. We cannot be 100% sure but there is a high probability that this type of attack is occurring and if the DefensePro was not in place, the attack might have been successfully carried out. The same is true for Mail servers which are frequently being scanned (Web Scanning).

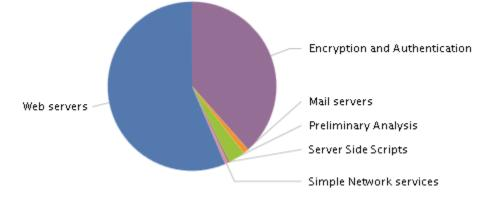
Graph: Risk Distribution

This report depicts the risk distribution of vulnerabilities discovered this report period



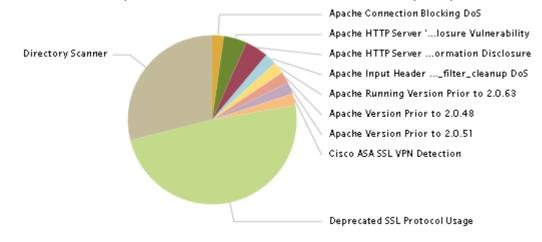
Graph: Most Frequent Vulnerability Category

This report depicts the most frequent vulnerabilities by category discovered this report period

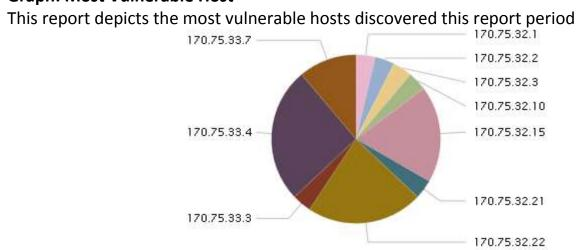


Graph: Most Frequent Vulnerability Name

This report depicts the most frequent vulnerabilities discovered this report period

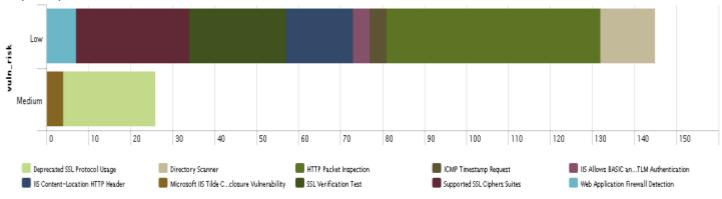


Graph: Most Vulnerable Host



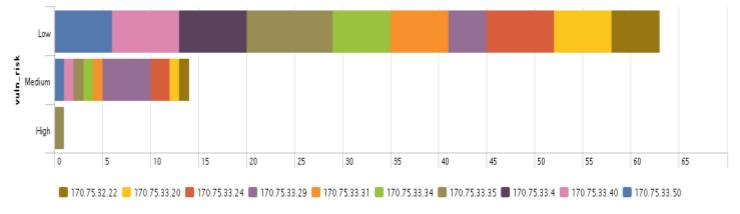
Graph: Vulnerability Risk by Vulnerability Name

This report illustrates the vulnerability risk and count by vulnerability name discovered this report period



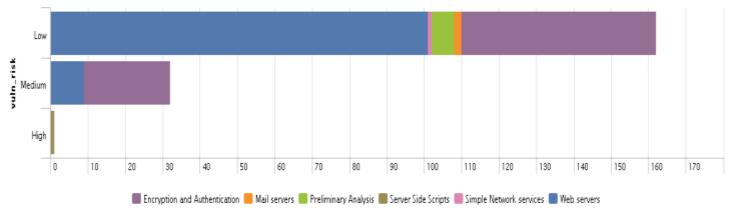
Graph: Vulnerability Risk by Host

This report illustrates the vulnerability risk and count by category discovered this report period



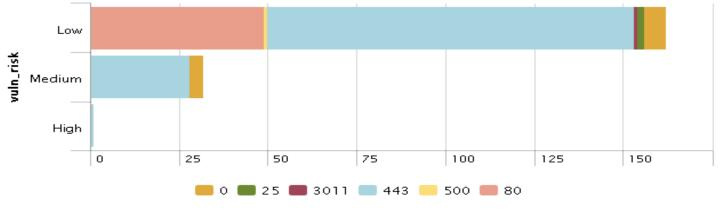
Graph: Vulnerability Risk by Category

This report illustrates the vulnerability risk and count by category discovered this report period



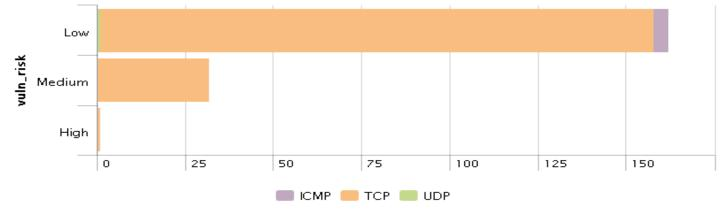
Graph: Vulnerability Risk by Port

This report illustrates the vulnerability risk and count by port discovered this report period



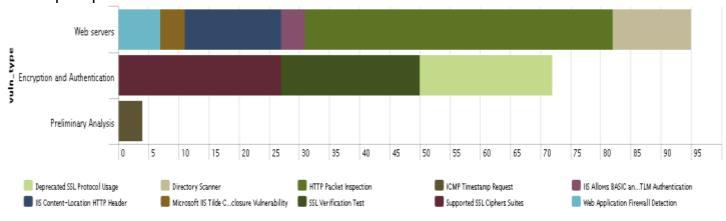
Graph: Vulnerability Risk by Protocol

This report illustrates the vulnerability risk and count by protocol discovered this report period



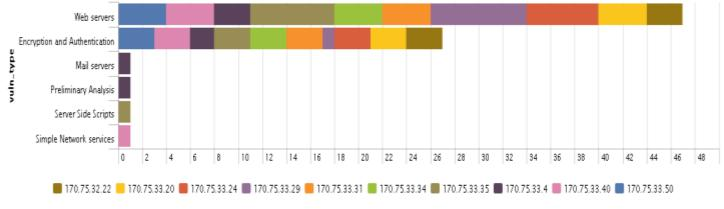
Graph: Vulnerability Category by Vulnerability Name

This report illustrates the vulnerability category and count by vulnerability name discovered this report period



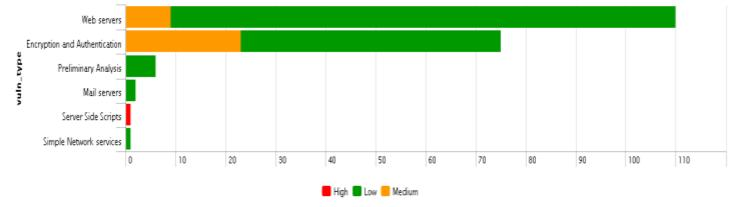
Graph: Vulnerability Category by Host

This report illustrates the vulnerability category and count by host discovered this report period



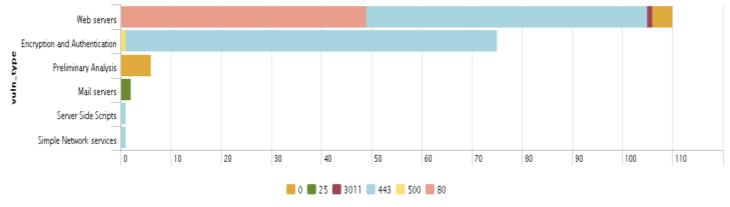
Graph: Vulnerability Category by Risk

This report illustrates the vulnerability category and count by risk discovered this report period



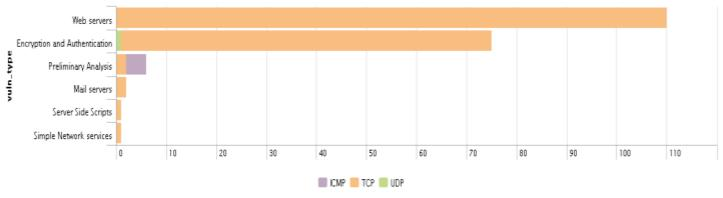
Graph: Vulnerability Category by Port

This report illustrates the vulnerability category and count by port discovered this report period



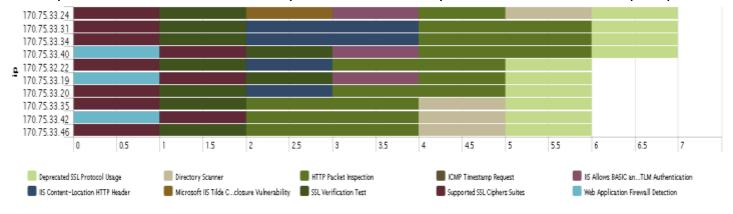
Graph: Vulnerability Category by Protocol

This report illustrates the vulnerability category and count by protocol discovered this report period



Graph: Host by Vulnerability Name

This report illustrates the vulnerability name and count by hosts discovered this report period



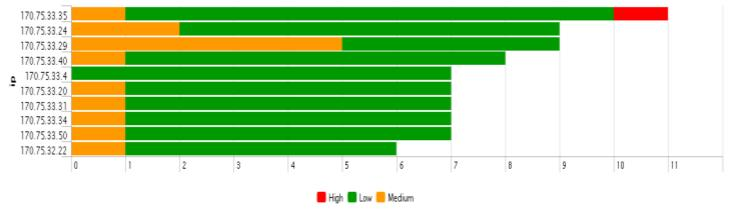
Graph: Host by Vulnerability Category

This report illustrates the vulnerability category and count by hosts discovered this report period



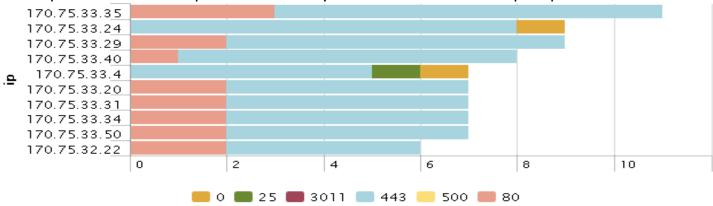
Graph: Host by Vulnerability Risk

This report illustrates the vulnerability risk and count by hosts discovered this report period



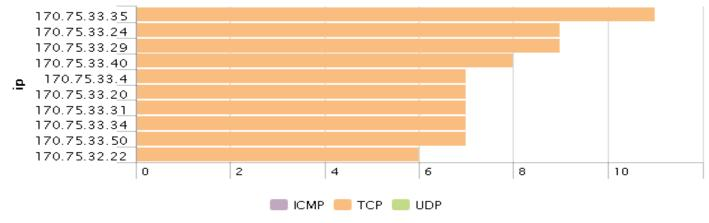
Graph: Host by Port

This report illustrates the port and count by hosts discovered this report period



Graph: Host by Protocol

This report illustrates the protocol and count by hosts discovered this report period



7. Security Operations

The purpose of this section is to highlight the activities performed by GLESEC's Global Operations Center (GOC) including: monitoring availability and performance of equipment under contract, Change Management and Incident Response activities.

a) Monitoring System Availability

INSPIRA HEALTH NETWORK Bridgeton DefensePro Availability:

The DefensePro was considered up and available **99.9** % during this report period.

State	Type / Reason	Time	% Total Time	% Known Time
	Unscheduled	30d 23h 35m 29s	99.945%	99.945%
UP	Scheduled	Od Oh Om Os	0.000%	0.000%
	Total	30d 23h 35m 29s	99.945%	99.945%
	Unscheduled	0d Oh 24m 31s	0.055%	0.055%
DOWN	Scheduled	Od Oh Om Os	0.000%	0.000%
	Total	0d 0h 24m 31s 👘	0.055%	0.055%
	Unscheduled	Od Oh Om Os	0.000%	0.000%
UNREACHABLE	Scheduled	Od Oh Om Os	0.000%	0.000%
	Total	Od Oh Om Os	0.000%	0.000%
Undetermined	Nagios Not Running	Od Oh Om Os	0.000%	
	Insufficient Data	Od Oh Om Os	0.000%	
	Total	Od Oh Om Os	0.000%	
All	Total	31d Oh Om Os	100.000%	100.000%

Host State Breakdowns:

State Breakdowns For Host Services:

Service	% Time OK	% Time Warning	% Time Unknown	% Time Critical % Time Undetermined
PING	99.944% (99.944%)	0.000% (0.000%)	0.000% (0.000%)	0.056% (0.056%) 0.000%
Average	99.944% (99.944%)	0.000% (0.000%)	0.000% (0.000%)	0.056% (0.056%) 0.000%

INSPIRA HEALTH NETWORK Elmer DefensePro Availability:

The DefensePro was considered up and available **100 %** during this report period.

State	Type / Reason	Time	% Total Time	% Known Time
	Unscheduled	31d Oh Om Os	100.000%	100.000%
UP	Scheduled	Od Oh Om Os	0.000%	0.000%
	Total	31d Oh Om Os	100.000%	100.000%
	Unscheduled	Od Oh Om Os	0.000%	0.000%
DOWN	Scheduled	Od Oh Om Os	0.000%	0.000%
	Total	Od Oh Om Os	0.000%	0.000%
	Unscheduled	Od Oh Om Os	0.000%	0.000%
UNREACHABLE	Scheduled	Od Oh Om Os	0.000%	0.000%
	Total	Od Oh Om Os	0.000%	0.000%
Undetermined	Nagios Not Running	Od Oh Om Os	0.000%	
	Insufficient Data	Od Oh Om Os	0.000%	
	Total	Od Oh Om Os	0.000%	
All	Total	31d Oh Om Os	100.000%	100.000%

Host State Breakdowns:

State Breakdowns For Host Services:

Service	% Time OK	% Time Warning	% Time Unknown	% Time Critical	% Time Undetermined
PING	100.000% (100.000%)	0.000% (0.000%)	0.000% (0.000%)	0.000% (0.000%)	0.000%
Average	100.000% (100.000%)	0.000% (0.000%)	0.000% (0.000%)	0.000% (0.000%)	0.000%

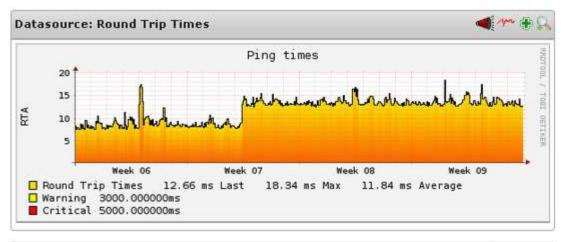
b) Monitoring system performance

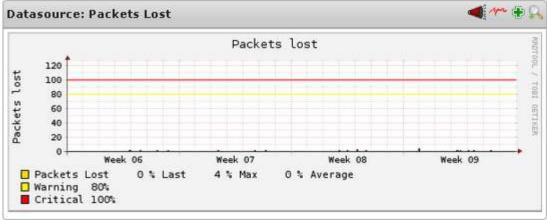
INSPIRA HEALTH NETWORK Bridgeton DefensePro Host Performance

Round trip ping times averaged **11.84** ms from the GLESEC GOC to **INSPIRA HEALTH NETWORK** with **0** % average packet loss.

Host: Bridgeton DefensePro 516 Service: Host Perfdata

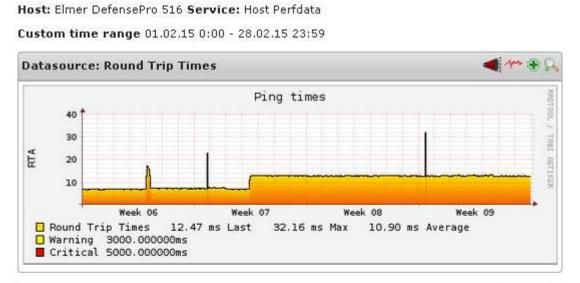
Custom time range 01.02.15 0:00 - 28.02.15 23:59

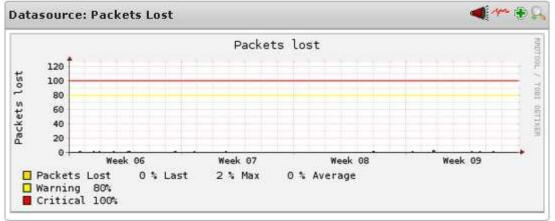




INSPIRA HEALTH NETWORK Elmer DefensePro Host Performance

Round trip ping times averaged **10.90** ms from the GLESEC GOC to **INSPIRA HEALTH NETWORK** with **0** % average packet loss.





c) Change Management Procedures

No change management activity during the month of February 2015

d) Incident Response Procedures

No incident Response activity during the month of February 2015

8. Appendix 1 – Critical Attack Sources (WHOIS Information)

This section provides additional WHOIS detail for the Graph: Critical Attacks

inetnum: 61.240.0.0 - 61.243.255.255

netname: UNICOM descr: China United Network Communications Corporation Limited No.21 Financial Street, Xicheng District, Beijing 100140, P.R.China descr: admin-c: XZ67-AP XZ67-AP tech-c: CN country: mnt-by: MAINT-CNNIC-AP mnt-lower: MAINT-CNNIC-AP mnt-routes: MAINT-CNNIC-AP ALLOCATED PORTABLE status: changed: ipas@cnnic.cn 20090424 APNIC source: Xiaomin Zhou person: address: No.21 Financial Street, Xicheng District, Beijing 100140, P.R.China country: CN phone: +86-10-66259626 fax-no: +86-10-66259626 e-mail: zhouxm@chinaunicom.cn nic-hdl: XZ67-AP mnt-by: MAINT-CNNIC-AP changed: ipas@cnnic.cn 20090617 APNIC source:

inetnum: 61.160.0.0 - 61.160.255.255

- netname: CHINANET-JS
- descr: CHINANET jiangsu province network
- descr: China Telecom
- descr: A12,Xin-Jie-Kou-Wai Street
- descr: Beijing 100088

tech-c: mnt-by: mnt-lower	MAINT-CHINANET MAINT-CHINANET-JS maint-chinanet-js hostmaster@ns.chinanet.cn.net 20020209 hostmaster@ns.chinanet.cn.net 20030306 ALLOCATED non-PORTABLE
role:	CHINANET JIANGSU
address:	260 Zhongyang Road, Nanjing 210037
country:	CN
, phone:	+86-25-86588231
phone:	+86-25-86588745
fax-no:	+86-25-86588104
e-mail:	ip@jsinfo.net
remarks:	send anti-spam reports to spam@jsinfo.net
remarks:	send abuse reports to abuse@jsinfo.net
remarks:	times in GMT+8
admin-c:	CH360-AP
tech-c:	CS306-AP
tech-c:	CN142-AP
nic-hdl:	CJ186-AP
remarks:	www.jsinfo.net
notify:	ip@jsinfo.net
mnt-by:	MAINT-CHINANET-JS
changed:	dns@jsinfo.net 20090831
changed:	ip@jsinfo.net 20090831
changed:	hm-changed@apnic.net 20090901
source:	APNIC
changed:	hm-changed@apnic.net 20111114
person: nic-hdl:	Chinanet Hostmaster CH93-AP
e-mail:	anti-spam@ns.chinanet.cn.net
address:	No.31 ,jingrong street,beijing
address:	100032

 phone:
 +86-10-58501724

 fax-no:
 +86-10-58501724

 country:
 CN

 changed:
 dingsy@cndata.com 20070416

 changed:
 zhengzm@gsta.com 20140227

 mnt-by:
 MAINT-CHINANET

 source:
 APNIC

% Information related to '61.160.0.0/16AS23650'

route:	61.160.0.0/16
descr:	CHINANET jiangsu province network
country:	CN
origin:	AS23650
mnt-by:	MAINT-CHINANET-JS
changed:	ip@jsinfo.net 20030414
source:	APNIC

NetRange	: 66.240.192.0 - 66.240.255.255
CIDR:	66.240.192.0/18
NetName	CARINET-3
NetHandle	e: NET-66-240-192-0-1
Parent:	NET66 (NET-66-0-0-0)
NetType:	Direct Allocation
OriginAS:	AS10439
Organizati	on: CariNet, Inc. (CARIN-6)
RegDate:	2003-06-17
Updated:	2012-03-02
Ref:	http://whois.arin.net/rest/net/NET-66-240-192-0-1

OrgName: CariNet, Inc. OrgId: CARIN-6 Address: 8929 COMPLEX DR City: SAN DIEGO StateProv: CA PostalCode: 92123 Country: US RegDate: 2009-11-17 Updated: 2014-01-06 Ref: http://whois.arin.net/rest/org/CARIN-6

OrgTechHandle: CARIN-ARIN OrgTechName: CariNet Networking OrgTechPhone: +1-858-974-5080 OrgTechEmail: OrgTechRef: http://whois.arin.net/rest/poc/CARIN-ARIN

OrgAbuseHandle: ABUSE341-ARIN OrgAbuseName: CariNet Abuse OrgAbusePhone: +1-858-974-5080 OrgAbuseEmail: OrgAbuseRef: http://whois.arin.net/rest/poc/ABUSE341-ARIN

NetRange: 66.240.236.0 - 66.240.236.127

CIDR:	66.240.236.0/25
NetName:	NET-25
NetHandle	: NET-66-240-236-0-1
Parent:	CARINET-3 (NET-66-240-192-0-1)
NetType:	Reassigned
OriginAS:	AS10439
Customer:	CariNet, Inc. (C04837901)
RegDate:	2014-01-03
Updated:	2014-01-03
Ref:	http://whois.arin.net/rest/net/NET-66-240-236-0-1

CustName: CariNet, Inc. Address: 8929 Complex Drive San Diego City: StateProv: CA PostalCode: 92123 US Country: RegDate: 2014-01-03 Updated: 2014-01-03 http://whois.arin.net/rest/customer/C04837901 Ref:

OrgTechHandle: CARIN-ARIN

OrgTechName: CariNet Networking OrgTechPhone: +1-858-974-5080 OrgTechEmail: OrgTechRef: http://whois.arin.net/rest/poc/CARIN-ARIN

OrgAbuseHandle: ABUSE341-ARIN OrgAbuseName: CariNet Abuse OrgAbusePhone: +1-858-974-5080 OrgAbuseEmail: OrgAbuseRef: http://whois.arin.net/rest/poc/ABUSE341-ARIN

NetRange:	71.6.167.128 - 71.6.167.191
CIDR:	71.6.167.128/26
NetName:	NET-26
NetHandle	e: NET-71-6-167-128-1
Parent:	CARINET-5 (NET-71-6-128-0-1)
NetType:	Reassigned
OriginAS:	AS10439
Customer:	CariNet, Inc. (C04837984)
RegDate:	2014-01-03
Updated:	2014-01-03
Ref:	http://whois.arin.net/rest/net/NET-71-6-167-128-1

CustName: CariNet, Inc. Address: 8929 Complex Drive City: San Diego StateProv: CA PostalCode: 92123 Country: US RegDate: 2014-01-03 Updated: 2014-01-03 http://whois.arin.net/rest/customer/C04837984 Ref:

OrgAbuseHandle: ABUSE341-ARIN OrgAbuseName: CariNet Abuse OrgAbusePhone: +1-858-974-5080 OrgAbuseEmail: OrgAbuseRef: http://whois.arin.net/rest/poc/ABUSE341-ARIN OrgTechHandle: CARIN-ARIN OrgTechName: CariNet Networking OrgTechPhone: +1-858-974-5080 OrgTechEmail: OrgTechRef: http://whois.arin.net/rest/poc/CARIN-ARIN

NetRange: 71.6.128.0 - 71.6.255.255

71.6.128.0/17 CIDR: NetName: CARINET-5 NET-71-6-128-0-1 NetHandle: Parent: NET71 (NET-71-0-0-0) NetType: **Direct Allocation** AS10439 OriginAS: Organization: CariNet, Inc. (CARIN-6) RegDate: 2006-02-01 Updated: 2012-03-02 Ref: http://whois.arin.net/rest/net/NET-71-6-128-0-1

OrgName: CariNet, Inc. OrgId: CARIN-6 Address: 8929 COMPLEX DR City: SAN DIEGO StateProv: CA PostalCode: 92123 Country: US RegDate: 2009-11-17 Updated: 2014-01-06 Ref: http://whois.arin.net/rest/org/CARIN-6

OrgAbuseHandle: ABUSE341-ARIN OrgAbuseName: CariNet Abuse OrgAbusePhone: +1-858-974-5080 OrgAbuseEmail: OrgAbuseRef: http://whois.arin.net/rest/poc/ABUSE341-ARIN

OrgTechHandle: CARIN-ARIN OrgTechName: CariNet Networking OrgTechPhone: +1-858-974-5080 OrgTechEmail: OrgTechRef: <u>http://whois.arin.net/rest/poc/CARIN-ARIN</u>

NetRange: 73.196.0.0 - 73.199.255.255 CIDR: 73.196.0.0/14 NetName: NJ-24 NetHandle: NET-73-196-0-0-1 Parent: CABLE-1 (NET-73-0-0-1) NetType: Reassigned OriginAS: Customer: Comcast IP Services, L.L.C. (C05463872) RegDate: 2014-11-21 Updated: 2014-11-21 http://whois.arin.net/rest/net/NET-73-196-0-0-1 Ref: CustName: Comcast IP Services, L.L.C. Address: 1800 Bishops Gate Blvd Mount Laurel City: NJ StateProv: PostalCode: 08054 Country: US RegDate: 2014-11-20 Updated: 2014-11-20 http://whois.arin.net/rest/customer/C05463872 Ref: **OrgAbuseHandle: NAPO-ARIN** OrgAbuseName: Network Abuse and Policy Observance OrgAbusePhone: +1-888-565-4329 OrgAbuseEmail: OrgAbuseRef: http://whois.arin.net/rest/poc/NAPO-ARIN OrgTechHandle: IC161-ARIN OrgTechName: Comcast Cable Communications Inc OrgTechPhone: +1-856-317-7200 **OrgTechEmail:** OrgTechRef: http://whois.arin.net/rest/poc/IC161-ARIN

RAbuseHandle: NAPO-ARIN

RAbuseName: Network Abuse and Policy Observance RAbusePhone: +1-888-565-4329 RAbuseEmail: RAbuseRef: http://whois.arin.net/rest/poc/NAPO-ARIN

RTechHandle: IC161-ARIN RTechName: Comcast Cable Communications Inc RTechPhone: +1-856-317-7200 RTechEmail: RTechRef: http://whois.arin.net/rest/poc/IC161-ARIN

NetRange: 73.0.0.0 - 73.255.255.255

CIDR: 73.0.0/8 CABLE-1 NetName: NetHandle: NET-73-0-0-1 Parent: NET73 (NET-73-0-0-0) Direct Allocation NetType: OriginAS: Organization: Comcast IP Services, L.L.C. (CISL-5) 2005-04-19 RegDate: 2013-12-19 Updated: Ref: http://whois.arin.net/rest/net/NET-73-0-0-0-1 OrgName: Comcast IP Services, L.L.C. OrgId: CISL-5 Address: 1800 Bishops Gate Blvd Mount Laurel City: StateProv: NJ PostalCode: 08054 Country: US RegDate: 2005-02-08 Updated: 2008-10-04 http://whois.arin.net/rest/org/CISL-5 Ref:

OrgAbuseHandle: NAPO-ARIN OrgAbuseName: Network Abuse and Policy Observance OrgAbusePhone: +1-888-565-4329 OrgAbuseEmail: OrgAbuseRef: http://whois.arin.net/rest/poc/NAPO-ARIN

OrgTechHandle: IC161-ARIN OrgTechName: Comcast Cable Communications Inc OrgTechPhone: +1-856-317-7200 OrgTechEmail: OrgTechRef: http://whois.arin.net/rest/poc/IC161-ARIN

RAbuseHandle: NAPO-ARIN RAbuseName: Network Abuse and Policy Observance RAbusePhone: +1-888-565-4329 RAbuseEmail: RAbuseRef: http://whois.arin.net/rest/poc/NAPO-ARIN

RTechHandle: IC161-ARIN RTechName: Comcast Cable Communications Inc RTechPhone: +1-856-317-7200 RTechEmail: RTechRef: http://whois.arin.net/rest/poc/IC161-ARIN

9. Appendix 2 – Top Scanners Blocked (WHOIS Information)

This section provides additional WHOIS detail for the Graph: Top Scanners Blocked (Source IP Addressed)

<u>inetnum</u>	: <u>218.77.64.0 - 218.77.79.255</u>
netname:	CHINANET-HN-HY
country:	CN
descr:	CHINANET-HN Hengyang node network
descr:	hunan Telecom
admin-c:	CHH10-AP
tech-c:	CH636-AP
status:	ALLOCATED NON-PORTABLE
changed:	20050914
mnt-by:	MAINT-CHINANET-HN
mnt-lower	r: MAINT-CHINANET-HN-HY
source:	APNIC
role:	CHINANET HUNAN
address:	, 6 ,
country:	
-	+86 731 4792092
fax-no:	+86 731 4792007
e-mail:	
remarks:	send spam reports to
remarks:	
remarks:	
remarks:	
	CH632-AP
	CS499-AP
nic-hdl:	
mnt-by:	MAINT-CHINANET-HN
changed:	20050816
changed:	20111114
source:	APNIC
role:	CHINANET HuNan Hengyang

address: Jiefang load, Hengyang Hunan 415000

country:	CN
phone:	+86 734 8130099
fax-no:	+86 734 8272777
e-mail:	
remarks:	send spam reports to
remarks:	and abuse reports to
remarks:	Please include detailed information and
remarks:	times in UTC
admin-c:	HY604-AP
tech-c:	HY604-AP
nic-hdl:	CHH10-AP
notify:	
mnt-by:	MAINT-CHINANET-HN-HY
changed:	20050818
source:	APNIC
changed:	20111114

inetnum: 61.240.0.0 - 61.243.255.255

netname:	UNICOM
descr:	China United Network Communications Corporation Limited
descr:	No.21 Financial Street, Xicheng District, Beijing 100140, P.R. China
admin-c:	XZ67-AP
tech-c:	XZ67-AP
country:	CN
mnt-by:	MAINT-CNNIC-AP
mnt-lower	: MAINT-CNNIC-AP
mnt-routes	s: MAINT-CNNIC-AP
status:	ALLOCATED PORTABLE
changed:	20090424
source:	APNIC
person:	Xiaomin Zhou
address:	No.21 Financial Street, Xicheng District, Beijing 100140, P.R.China
country:	CN
phone:	
fax-no:	+86-10-66259626
e-mail:	
nic-hdl:	XZ67-AP

mnt-by: MAINT-CNNIC-AP changed: 20090617 source: APNIC

inetnum: 61.160.0.0 - 61.160.255.255

netname:	CHINANET-JS
descr:	CHINANET jiangsu province network
descr:	China Telecom
descr:	A12,Xin-Jie-Kou-Wai Street
descr:	Beijing 100088
country:	CN
admin-c:	CH93-AP
tech-c:	CJ186-AP
mnt-by:	MAINT-CHINANET
mnt-lower	: MAINT-CHINANET-JS
mnt-route	s: maint-chinanet-js
changed:	20020209
changed:	20030306
status:	ALLOCATED non-PORTABLE
source:	APNIC
role:	CHINANET JIANGSU
address:	260 Zhongyang Road, Nanjing 210037
address: country:	260 Zhongyang Road, Nanjing 210037 CN
address: country: phone:	260 Zhongyang Road, Nanjing 210037 CN +86-25-86588231
address: country: phone: phone:	260 Zhongyang Road,Nanjing 210037 CN +86-25-86588231 +86-25-86588745
address: country: phone: phone: fax-no:	260 Zhongyang Road, Nanjing 210037 CN +86-25-86588231
address: country: phone: phone: fax-no: e-mail:	260 Zhongyang Road,Nanjing 210037 CN +86-25-86588231 +86-25-86588745 +86-25-86588104
address: country: phone: phone: fax-no: e-mail: remarks:	260 Zhongyang Road,Nanjing 210037 CN +86-25-86588231 +86-25-86588745 +86-25-86588104 send anti-spam reports to
address: country: phone: phone: fax-no: e-mail: remarks: remarks:	260 Zhongyang Road,Nanjing 210037 CN +86-25-86588231 +86-25-86588745 +86-25-86588104 send anti-spam reports to send abuse reports to
address: country: phone: phone: fax-no: e-mail: remarks: remarks: remarks:	260 Zhongyang Road,Nanjing 210037 CN +86-25-86588231 +86-25-86588745 +86-25-86588104 send anti-spam reports to send abuse reports to times in GMT+8
address: country: phone: phone: fax-no: e-mail: remarks: remarks: remarks: admin-c:	260 Zhongyang Road,Nanjing 210037 CN +86-25-86588231 +86-25-86588745 +86-25-86588104 send anti-spam reports to send abuse reports to times in GMT+8 CH360-AP
address: country: phone: phone: fax-no: e-mail: remarks: remarks: remarks: admin-c: tech-c:	260 Zhongyang Road,Nanjing 210037 CN +86-25-86588231 +86-25-86588745 +86-25-86588104 send anti-spam reports to send abuse reports to times in GMT+8 CH360-AP CS306-AP
address: country: phone: phone: fax-no: e-mail: remarks: remarks: remarks: admin-c:	260 Zhongyang Road,Nanjing 210037 CN +86-25-86588231 +86-25-86588745 +86-25-86588104 send anti-spam reports to send abuse reports to times in GMT+8 CH360-AP CS306-AP CN142-AP

remarks: notify:	www.jsinfo.net
, mnt-by:	MAINT-CHINANET-JS
, changed:	20090831
changed:	20090831
changed:	20090901
source:	APNIC
changed:	20111114
person:	Chinanet Hostmaster
nic-hdl:	СН93-АР
e-mail:	
address:	No.31 ,jingrong street,beijing
address:	100032
phone:	+86-10-58501724
fax-no:	+86-10-58501724
country:	CN
changed:	20070416
changed:	20140227
mnt-by:	MAINT-CHINANET
source:	APNIC
route:	61.160.0.0/16
descr:	CHINANET jiangsu province network
country:	CN
origin:	AS23650
mnt-by:	MAINT-CHINANET-JS
changed:	20030414
source:	APNIC

inetnum: 89.248.162.128 - 89.248.162.255

netname:	NL-ECATEL
descr:	AS29073, Ecatel LTD
country:	NL
admin-c:	EL25-RIPE
tech-c:	EL25-RIPE
status:	ASSIGNED PA
mnt-by:	ECATEL-MNT

mnt-lower: ECATEL-MNT mnt-routes: ECATEL-MNT changed: 20080828 RIPE source: role: Ecatel LTD address: P.O.Box 19533 address: 2521 CA The Hague address: **Netherlands** abuse-mailbox: remarks: _____ remarks: ECATEL LTD Dedicated and Co-location hosting services remarks: remarks: _____ remarks: for abuse complaints : remarks: for any other questions : remarks: _____ e-mail: admin-c: EL25-RIPE tech-c: EL25-RIPE nic-hdl: EL25-RIPE mnt-by: ECATEL-MNT 20130201 changed: RIPE source: 89.248.160.0/21 route: AS29073, Route object descr: origin: AS29073 ECATEL-MNT mnt-by: 20080508 changed: RIPE source:

inetnum: 222.184.0.0 - 222.191.255.255

netname: CHINANET-JS descr: CHINANET jiangsu province network descr: China Telecom descr: A12,Xin-Jie-Kou-Wai Street descr: Beijing 100088

tech-c: mnt-by: mnt-lower mnt-route remarks: remarks: remarks: remarks: changed: status:	 MAINT-CHINANET-JS This object can only modify by APNIC hostmaster If you wish to modify this object details please send email to with your organisation account name in the subject line. 20040223 ALLOCATED PORTABLE
source:	APNIC
role: address:	CHINANET JIANGSU 260 Zhongyang Road, Nanjing 210037
country:	CN
phone:	+86-25-86588231
•	+86-25-86588745
fax-no:	+86-25-86588104
e-mail:	
remarks:	send anti-spam reports to
remarks:	send abuse reports to
remarks:	times in GMT+8
admin-c:	CH360-AP
tech-c:	CS306-AP
tech-c:	CN142-AP
nic-hdl:	CJ186-AP
remarks:	www.jsinfo.net
notify:	
mnt-by:	MAINT-CHINANET-JS
changed:	20090831
changed:	20090831
changed:	20090901
source:	
changed:	20111114
person:	Chinanet Hostmaster
nic-hdl:	CH93-AP
me non.	

e-mail: No.31, jingrong street, beijing address: address: 100032 phone: +86-10-58501724 fax-no: +86-10-58501724 country: CN changed: 20070416 changed: 20140227 mnt-by: MAINT-CHINANET source: APNIC

10. Appendix 3 – Glossary of Terms

Amplification Attack

An Amplification Attack is any attack where an attacker is able to use an amplification factor to multiply its power. Amplification attacks are "asymmetric", meaning that a relatively small number or low level of resources is required by an attacker to cause a significantly greater number or higher level of target resources to malfunction or fail. Examples of amplification attacks include Smurf Attacks (ICMP amplification), Fraggle Attacks (UDP amplification), and DNS Amplification.

Botnet

A botnet is a collection of compromised computers often referred to as "zombies" infected with malware that allows an attacker to control them. Botnet owners or "herders" are able to control the machines in their botnet by means of a covert channel such as IRC (Internet Relay Chat), issuing commands to perform malicious activities such as distributed denial-of-service (DDoS) attacks, the sending of spam mail, and information theft. As of 2006, the average size of any given botnet around the world was around 20,000 machines (as botnet owners attempted to scale down their networks to avoid detection), although some larger more advanced botnets such as BredoLab, Conficker, TDL-4, and Zeus have been estimated to contain millions of machines.

Computer Emergency Readiness Team Computer Emergency Response Team Computer Security Incident Response Team

Computer Emergency Response Team is a name given to expert groups that handle computer security incidents. Most groups append the abbreviation CERT or CSIRT to their designation where the latter stands for Computer Security Incident Response Team.

DDoS (Distributed Denial-of-Service) Attack

DDoS or Distributed Denial-of-Service attacks are a variant of Denial-of-Service DoS attacks where an attacker or a group of attackers employ multiple machines to carry out a DoS attack simultaneously, therefore increasing its effectiveness and strength. The "army" carrying out the attack is mostly often composed of innocent infected zombie computers manipulated as bots and being part of a botnet controlled by the attacker via a Command and Control Server. A botnet is powerful, well coordinated and could count millions of computers. It also insures the anonymity of the original attacker since the attack traffic originates from the bots' IPs rather than the attacker's. In some cases, mostly in ideological DDoS attacks, this "army" could also be composed of recruited hackers/hacktivits participating in large DDoS attack campaigns (Operation Blackout, Operation Payback etc.). DDoS attacks are hard to detect and block since the attack traffic is easily confused with legitimate traffic and difficult to trace.

There are many types of DDoS attacks targeting both the network and the application layers. They could be classified upon their impact on the targeted computing resources (saturating bandwidth, consuming server's resources, exhausting an application) or upon the targeted resources as well:

- Attacks targeting Network Resources: UDP Floods, ICMP Floods, IGMP Floods.
- Attacks targeting Server Resources: the TCP/IP weaknesses –TCP SYN Floods, TCP RST attacks, TCP PSH+ACK attacks but also Low and Slow attacks as Sockstress for example and SSL-based attacks, which detection is particularly challenging.
- Attacks targeting the Application Resources: HTTP Floods, DNS Floods and other Low and Slow attacks as Slow HTTP GET requests (Slowloris) and Slow HTTP POST requests (R-U-Dead-Yet).

A DDoS attack usually comprises more than three attack vectors thus increasing the attacker's chances to hit its target and escape basic DoS mitigation solutions.

DoS (Denial-of-Service) Attack

A Denial-of-Service DOS attack is an attack targeting the availability of web applications. Unlike other kinds of attacks, DoS attacks' primary goal is not to steal information but to slow or take down a web site. The attackers' motivations are diverse, ranging from simple fun, to financial gain and ideology (hacktivism). A DoS attack generates high or slow rate attack traffic exhausting computing resources of a target, therefore preventing legitimate users from accessing the website. DoS attacks affect enterprises from all sectors (e-gaming, Banking, Government etc.), all sizes (mid/big enterprises) and all locations. They target the network layer and up to the application layer, where attacks are more difficult to detect since they could easily get confused with legitimate traffic. There are several types of DoS attacks. A (non-distributed) DoS attack is when an attacker uses a single machine's resources to exhaust those of another machine, in order to prevent it from functioning normally. Large Web servers are usually robust enough to withstand a basic DoS attack from a single machine without suffering performance loss. A DoS attack famous variant is the DDoS or Distributed Denial of Service attack where the attack originates from multiple computers simultaneously, therefore causing the victim's resources exhaustion.

DNS Amplification Attack

DNS amplification attack is a sophisticated denial of service attack that takes advantage of DNS servers' behavior in order to amplify the attack. In order to launch a DNS amplification attack, the attacker performs two malicious tasks. First, the attacker spoofs the IP address of the DNS resolver and replaces it with the victim's IP address. This will cause all DNS replies from the DNS servers to be sent to the victim's servers. Second, the attacker finds an internet domain that is registered with many DNS records. During the attack, the attacker sends DNS queries that request the entire list of DNS records for that domain. This results in large replies from the DNS servers, usually so big that they need to be split over several packets. Using very few computers, the attacker sends a high rate of short DNS queries to the multiple DNS servers asking for the entire list of DNS records for the internet domain it chose earlier. The DNS servers look for the answer and provide it to the DNS resolver. However, because the attacker spoofed

the IP address of the DNS resolver and set it to be the IP address of the victim, all the DNS replies from the servers are sent to the victim. The attacker achieves an amplification effect because for each short DNS query it sends, the DNS servers reply with a larger response, sometimes up to 100 times larger. Therefore, if the attacker generates 3 Mbps of DNS queries, it is actually amplified to 300Mbps of attack traffic on the victim. The victim is bombed with a high rate of large DNS replies where each reply is split over several packets. This requires the victim to reassemble the packet, which is a resource consuming task, and to attend to all of the attack traffic. Soon enough, the victim's servers become so busy handling the attack traffic that they cannot service any other request from legitimate users and the attacker achieves a denial-of-service.

DNS Flood

A DNS Flood is an application-specific variant of a UDP flood. Since DNS servers use UDP traffic for name resolution, sending a massive number of DNS requests to a DNS server can consume its resources, resulting in a significantly slower response time for legitimate DNS requests. **Exploit**

An exploit is an implementation of a vulnerability meant to allow one to actually compromise a target. Exploits can be difficult to develop, as most modern vulnerabilities are much more complex than older ones due to the existence of advanced security measures and complicated constructs in modern hardware and software. Exploits based on previously unknown vulnerabilities, known as "Zero-Day" exploits are highly sought after by hackers and developers and manufacturers alike. By using a zero-day exploit, a hacker can guarantee that his or her attempt to break into a particular computer or device that possesses such vulnerability that the exploit is based on will succeed. Zero-day exploits are traded on both the black market and through legitimate middlemen between legitimate parties from anywhere between \$5,000 to \$250,000 depending on the effects of the exploit and which system they target. Where a PDF exploit might only fetch a few thousand dollars, a severe exploit targeting the latest version of Apple's mobile operating system, iOS, might fetch \$100,000 or more.

Flood

"Flood" is the generic term for a denial-of-service (DoS) attack in which the attacker attempts to constantly send traffic (often high volume of traffic) to a target server in an attempt to prevent legitimate users from accessing it by consuming its resources. Types of floods include (but are not limited to): HTTP floods, ICMP floods, SYN floods, and UDP floods.

Hacker

The term "hacker" has been used to mean various things in the world of computing: one who is able to subvert computer security (regardless of intentions), one who is a member of the open-source software community and subculture, and one who attempts to push the limits of computer software and hardware through home modifications. In the world of computer security, the term "hacker" is often portrayed as negative by mass media, despite the prevalence of "white hat hacking", or ethical hacking for the purpose of discovering potential security flaws and reporting them to the proper individuals or organizations so that the flaws may be patched. Black hat hacking, on the other hand, is the breaking into computer systems without any intention of reporting discovered vulnerabilities, often with malicious or financial incentives. The hackers who fall somewhere on the spectrum between "white hats" and "black hats" are referred to as "grey hats". Grey hat hackers will often perform mischievous activities with (usually non-malicious although at times questionably ethical) motivations. Additionally, grey hat hackers often choose not to report security flaws to the proper channels; rather, they report such information to the hacking community and the general public, enjoy watching the fallout as those with the security flaws scramble to fix them before they can be abused by black hat hackers. Within the open-source software and computer hobbyist communities, however, "hacker" usually has a less negative connotation. Within these cultures, hackers are often individuals regarded as intelligent and clever, and able to come up with creative solutions to existing problems that a software or hardware product developer may have not thought of or publicly released yet. These hackers often refer to "hackers" within the computer security world as "crackers" (as in safe-cracker) to emphasize their belief that calling such individuals "hackers" is incorrect. With the rise of hacker and "hacktivist" groups such as LulzSec (now LulzSec Reborn) and Anonymous, the mass media portrayal of the term "hacker" continues to lead the general public to believe "hacker" is synonymous with "cybercriminal".

Hacktivist

"Hacktivist", a portmanteau of "hack" and "activism", was a term coined in 1996 by Omega, a member of the hacking coalition "Cult of the Dead Crow" (cDc). The term can be loosely defined as, "the ethically ambiguous use of computers and computer networks in order to affect the normal operation of other systems, motivated by a desire to protest or promote political ends."Oftentimes these events take the form of web site defacements, denial-of-service attacks, information theft, web site parodies, virtual sit-ins, typo squatting, and virtual sabotage. The term has become popular among media outlets in recent years due to the rise of various politically motivated cyber attacks by groups such as Anonymous and LulzSec (now LulzSec Reborn) on governments and corporations across the world.

Honeypot

In computer security, a honeypot is a program or a server voluntarily made vulnerable in order to attract and lure hackers. The attackers who think they are targeting a real resource behave "normally", using their attack techniques and tools against this lure site, which allow the defenders to observe and monitor their activities, analyze their attacking methods, learn and prepare the adequate defenses for the real resources. There are several kinds of honeypots, some used for research purposes only while others are actively acting as defenses for the real sites.

HTTP Flood

An HTTP flood is an attack method used by hackers to attack web servers and applications. It consists of seemingly legitimate session-based sets of HTTP GET or POST requests sent to a

target web server. These requests are specifically designed to consume a significant amount of the server's resources, and therefore can result in a denial-of-service condition (without necessarily requiring a high rate of network traffic). Such requests are often sent en masse by means of a botnet, increasing the attack's overall power. HTTP flood attacks may be one of the most advanced non-vulnerability threats facing web servers today. It is very hard for network security devices to distinguish between legitimate HTTP traffic and malicious HTTP traffic, and if not handled correctly, it could cause a high number of false-positive detections. Rate-based detection engines are also not successful at detecting HTTP flood attacks, as the traffic volume of HTTP floods may be under detection thresholds. Because of this, it is necessary to use several parameters detection including rate-based and rate-invariant.

12P

I2P is an anonymous overlay network - a network within a network. It is intended to protect communication from dragnet surveillance and monitoring by third parties such as ISPs.

ICMP Flood

Internet Control Message Protocol (ICMP) is a connectionless protocol used for IP operations, diagnostics, and errors. An ICMP Flood - the sending of an abnormally large number of ICMP packets of any type (especially network latency testing "ping" packets) - can overwhelm a target server that attempts to process every incoming ICMP request, and this can result in a denial-of-service condition for the target server.

Internet pipe saturation

These attacks are volumetric floods and often involve flooding the target with an overwhelming bandwidth. Common attacks utilize UDP as it is easily spoofed and difficult to mitigate downstream. Out of state, SYN floods and malformed packets are also often seen. While many attacks aim at saturating inbound bandwidth, it's not uncommon for attackers to identify and pull large files from websites, ftp shares, etc. in order to saturate outbound bandwidth as well. **IP Address**

An IP address is an identifier for a device connected to a network using TCP/IP - a protocol that routes network traffic based on the IP address of its destination. IP addresses can either be 32bit IPv4 addresses consisting of four base-10 numbers separated by periods representing eight digit binary (base-2) numbers called "octets" (i.e. 0.0.0.0 to 255.255.255.255), or 128-bit IPv6 addresses consisting of eight hexadecimal (base-16) numbers separated by colons representing sixteen digit binary (base-2) numbers (i.e.

0000:0000:0000:0000:0000:0000:0000

FFFF:FFFF:FFFF:FFFF:FFFF:FFFF:FFFF where consecutive groups of four zeroes are replaced by a double colon). When the Internet first became popular, IPv4, with its 32-bit addresses, offered 232, or roughly 4.3 x 109 unique addresses. As the number of Internet-connected devices began to grow significantly, people worried that the IPv4 protocol would not contain enough addresses to meet the growing demand for new unique addresses this is why IPv4 will eventually be replaced by IPv6 on a large scale (IPv6 already officially launched in August 2012),

to

which contains 2128 or roughly 3.4 x 1038 unique addresses. The Dynamic Host Configuration Protocol (DHCP), which runs on special devices (usually routers) allows for the assigning of IP addresses within a local area network (LAN). DHCP assigns IP addresses on a temporary "lease" basis; once a device's IP address lease expires, a DHCP server will assign it a new (potentially different) one. IP addresses automatically assigned by a DHCP server are therefore referred to as "dynamic IP addresses", as a device with a DHCP-assigned IP address may eventually receive an IP different from its original one.

DHCP servers will not assign devices just any IP address in the maximum range of IPv4 addresses (0.0.0.0 to 255.255.255.255), as certain IP addresses are reserved for special purposes. Such addresses include:

- 0.0.0.0 Represents the "default" network, i.e. any connection
 255.255.255.255 Represents the broadcast address, or place to route messages to be sent to every device within a network
- 127.0.0.1 Represents "localhost" or the "loopback address", allowing a device to refer to itself, regardless of what network it is connected to
- 169.254.X.X Represents a "self-assigned IP address", which a device will assign itself if it is unable to receive an IP address from a DHCP server

Users' DHCP-assigned IP addresses on a LAN are not the same as their "external" or Internet IP address. This address will be the same for all users connected to a DHCP server, which itself receives an IP address from the Internet Service Provider (ISP) it is connected to. As IP addresses can be used as unique identifiers for users' machines (and subsequently the users themselves), knowledge of a malicious user's external Internet IP address can allow law enforcement officials to block, locate, and eventually arrest him or her. As a result, the more advanced attack tools and hackers will employ anonymization techniques - such as the use of proxy servers, VPNs, or a routing network like Tor or I2P - that can make it seem like they are using a different IP address other than their own, located somewhere else in the world. An attack tool called Low Orbit Ion Cannon (LOIC) became infamous for not hiding its users' IP addresses; this resulted in the arrest of various LOIC users around the world for their participation in distributed denial-of-service (DDoS) attacks.

IP Spoofing

IP Spoofing is the act of creating an IP packet with a forged source IP address for the purpose of hiding the true source IP address, usually for the purpose of launching special types of distributed denial-of-service (DDoS attacks). By forging the source IP address of a packet; the individual sending it can direct the target IP address' machine to send its reply packet somewhere other than the real IP address of the source machine. Those wishing to launch DDoS attacks without large botnets can therefore send packets with random spoofed source IP addresses in order to both conceal their own identity and make the attack harder to block (as it looks like it is originating from many sources).

IRC (Internet Relay Chat)

IRC (Internet Relay Chat) is a protocol for real-time text messaging between internet-connected computers created in 1988. It is mainly used for group discussion in chat rooms called "channels" although it supports private messages between two users, data transfer, and various server-side and client-side commands. As of April 2011, the top 100 IRC networks served over 500,000 users at a time on hundreds of thousands of channels. IRC is a popular method used by botnet owners to send commands to the individual computers in their botnet. This is done either on a specific channel, on a public IRC network, or on a separate IRC server. The IRC server containing the channel(s) that are used to control bots is referred to as a "command and control" or C2 server.

ISP (Internet Service Provider)

An Internet Service Provider (ISP) is a company that provides internet access for its customers. ISPs are required by law in many countries to provide a certain level of monitoring capabilities to aid government law enforcement and intelligence agencies, and are often asked by such officials to intervene during cyber attacks by cutting off internet service to the offending machines.

itsoknoproblembro

The 'itsoknoproblembro' tool was designed and implemented as a general purpose PHP script injected into a victim's machine allowing the attacker to upload and execute arbitrary Perl scripts on the target's machine. The 'itsoknoproblembro' script injects an encrypted payload, in order to bypass IPS and Malware gateways into the website main file index.php, allowing the attacker to upload new Perl scripts at any time. Initial server infection is usually done by using the well known Remote File Inclusion (RFI) technique. By uploading Perl scripts that run different DOS flood vectors, the server might act as a Bot in a DDOS Botnet army. Although originally designed for general purpose, some variants of this tool found in the wild were customized to act as a proprietary DDOS tool, implementing the flood vector logics inside without the need to upload additional scripts.

Malware

"Malware", short for "malicious software", is any program designed to help a hacker negatively affect the normal operation of a computer. Most forms of malware - including viruses, worms, Trojan horses, spyware, adware, and rootkits - are intended to allow hackers to gain unauthorized access to a machine, without the knowledge of its owner, in order to perform criminal tasks including information theft and amassing botnets to perform distributed denial-of-service (DDoS) attacks. Computer users are often tricked into installing malware through social engineering techniques, or are unaware that a seemingly non-malware infected program they have installed was infected, containing additional code designed to stealthily perform malicious tasks.

MSSP

An MSSP (Managed Security Service Provider) is an organization which provides "Security as a Service" (Sec-aaS) and may include elaborate operations such as SOCs and NOCs, or something as simple as a cloud-based key management service. Generally speaking, an MSSP is considered an outsourced operation of what was an internal security device or process management function.

Network scan

Scanning is typically an automated process that is used to discover devices such as pc, server and peripherals that exist on a network. Results can include details of the discovered devices, including IP addresses, device names, operating systems, running applications/services, open shares, usernames and groups. Scanning is often related to pre -attack or reconnaissance activities. There are two types of scanning: Horizontal Scan in which the scanner scans for the same port on multiple IPs, and Vertical Scan in which the scanner scans multiple ports on one IP.

Packet

A packet is a formatted unit of data used to transmit information piece by piece across a packet switched network. Packets usually contain three sections: a header, the payload, and a trailer (also called "footer"). A packet header contains information such as the length of the packet (if the network does not use a predetermined fixed packet size), synchronization bits to help the packet match up with the network, a packet number to differentiate each packet from the others, the protocol (i.e. type of information contained within the packet), and the source and destination IP addresses. The "payload" of a packet contains the actual information being transmitted. The trailer or "footer" usually contains a series of bits signaling to the receiving device that it has reached the end of the packet, as well as some type of error-checking information to ensure that the packet was not modified in transit.

Port Scan

A port scanner is a technical leverage to identify available technical services (ports) on a server or application and may include logic to evaluate whether or not those services are vulnerable to common exploits or configuration issues. This is done by sending predetermined traffic to the target and based on a response or lack of a response, the port scanner in use makes its own conclusions with regards to the functionality of the port being scanned.

Reflector/Reflective DoS attacks

Reflection Denial of Service attacks makes use of a potentially legitimate third party component to send the attack traffic to a victim, ultimately hiding the attackers' own identity. The attackers send packets to the reflector servers with a source IP address set to their victim's IP therefore indirectly overwhelming the victim with the response packets.

The reflector servers used for this purpose could be ordinary servers not obviously compromised, which makes this kind of attack particularly difficult to mitigate. A common example for this type of attack is Reflective DNS Response attack.

SIP Brute Force

SIP brute force is an adaptation of normal brute force attacks which attack SIP servers and attempt access to servers to make unauthorized outbound calls at another's expense.

SIP Client Call Flood

This is a flood technique focused on SIP application protocol which involves illegitimate call requests. The idea here is to flood the Session Boarder Control (SBC) and / or SIP / VOIP PBX with too many requests to handle and thus making the service unavailable.

SIP Malformed Attack

Application layer attack on the Session Initiation Protocol- SIP in use in VoIP services, targeted at causing denial of service to SIP servers. A SIP malformed attack consists of sending any kind of non-standard messages (malformed SIP Invite for ex) with an intentionally invalid input, therefore making the system unstable.

SIP Register flood

Application layer attack on the Session Initiation Protocol- SIP in use in VoIP services, targeted at causing denial of service to SIP servers. A SIP Register flood consists of sending a high volume of SIP REGISTER or INVITE packets to SIP servers (indifferently accepting endpoint requests as first step of an authentication process), therefore exhausting their bandwidth and resource

SIP Server Flood

Application layer attack on the Session Initiation Protocol- SIP (in use in VoIP services), targeted denial of service to SIP servers. Common attack vectors include SIP invite and register floods.

Scrubbing Center

A centralized data cleansing station where traffic is analyzed and malicious traffic (ddos, known vulnerabilities and exploits) is removed. Scrubbing centers are often used in large enterprises, such as ISP and Cloud providers, as they often prefer to off-ramp traffic to an out of path centralized data cleansing station. When under attack, the traffic is redirected (typically using DNS or BGP) to the scrubbing center where an attack mitigation system mitigates the attack traffic and passes clean traffic back to the network for delivery. The scrubbing center should be equipped to sustain high volumetric floods at the network and application layers, low and slow attacks, RFC Compliance checks, known vulnerabilities and zero day anomalies.

Social Engineering

Social Engineering (within the context of computer security) is the act of using psychological manipulation in order to gain access to sensitive information, computers, or computer networks. Many famous computer hackers (both white hat and black hat) have used social engineering in combination with computer-related methods in order to gain information; reformed cyber criminal Kevin Mitnick admitted that it's much easier to trick a person into giving up sensitive passwords or information than it is to obtain the same material solely through the use of computers. One example of a social engineering technique is "pretexting", or engaging the target subject in a specific manner with some form of background information that makes it more likely that he or she will divulge sensitive information. Pretexting often

involves extensive research, as the social engineer will need to prepare answers to identifying questions that he or she may be asked during the process of obtaining information. This newly obtained information can often be used in further pretexting attempts, especially in scenarios where the social engineer wishes to gain even greater access to his or her target.

SQL Injection

SQL injection is an attack targeting web applications taking advantage of poor application coding where the inputs are not sanitized therefore exposing application vulnerabilities. SQL injection is the most famous type of injection attacks which also count LDAP or XML injections. The idea behind a sql injection is to modify an application SQL (database language) query in order to access or modify unauthorized data or run malicious programs. Most web applications indeed rely on databases where the application data is stored and being accessed by SQL queries and modifications of these queries could mean taking control of the application. An attacker would for example be able to access the application database with administrator access, run remote commands on the server, drop or create objects in the database and more. For instance, the sql query below, aiming at authenticating users, is common in web applications:

- myQuery= "SELECT * FROM userstable WHERE username = 'userinput1' and password ='userinput2';"
- Replacing userinput1 by: 'OR 1=1'); -- would result in granting the attacker access to the database without knowing the real username and password as the assertion "1=1" is always true and the rest of the query is being ignored by the comment character (- in our case).
- Replacing the userinput1 by 'OR 1=1"); drop table users;-- would additionally drop the application users table.

SYN Flood

A SYN flood is a denial-of-service (DoS) attack that relies on abusing the standard way that a TCP connection is established. Typically, a client sends a SYN packet to an open port on a server asking for a TCP connection. The server then acknowledges the connection by sending SYN-ACK packet back to the client and populating the client's information in its Transmission Control Block (TCB) table. The client then responds to the server with an ACK packet establishing the connection. This process is commonly known as a "three-way handshake". A SYN flood overwhelms a target machine by sending thousands of connection requests to it using spoofed IP addresses. This causes the target machine to attempt to open a connection for each malicious request and subsequently wait for an ACK packet that never arrives. A server under a SYN flood attack will continue to wait for a SYN-ACK packet for each connection request, as the delay could be normal and related to network congestion. However, because a SYN-ACK packet never arrives for any of the connection requests; the massive number of half-open connections quickly fills up the server's TCB table before it can time any connections out. This process continues for as long as the flood attack continues. Attackers will sometimes add

legitimate information to their requests as well, such as sequence number or source port 0, as this increases a target server's CPU usage on top of causing network congestion, and could more effectively cause a denial-of-service condition.

TCP Flood

TCP SYN floods are one of the oldest yet still very popular Denial of Service (DoS) attacks. The most common attack involves sending numerous SYN packets to the victim. The attack in many cases will spoof the SRC IP meaning that the reply (SYN+ACK packet) will not come back to it. The intention of this attack is overwhelm the session/connection tables of the targeted server or one of the network entities on the way (typically the firewall). Servers need to open a state for each SYN packet that arrives and they store this state in tables that have limited size. As big as this table may be it is easy to send sufficient amount of SYN packets that will fill the table, and once this happens the server starts to drop a new request, including legitimate ones. Similar effects can happen on a firewall which also has to process and invest in each SYN packet. Unlike other TCP or application level attacks the attacker does not have to use a real IP; this is perhaps the biggest strength of the attack.

Tor

Tor is a network of virtual tunnels that allows people and groups to improve their privacy and security on the Internet. It also enables software developers to create new communication tools with built-in privacy features. Tor provides the foundation for a range of applications that allow organizations and individuals to share information over public networks without compromising their privacy.

UDP Flood

A UDP flood is a network flood and still one of the most common floods today. The attacker sends UDP packets, typically large ones, to single destination or to random ports. In most cases the attackers spoof the SRC IP which is easy to do since the UDP protocol is "connectionless" and does not have any type of handshake mechanism or session. The main intention of a UDP flood is to saturate the Internet pipe. Another impact of this attack is on the network and security elements on the way to the target server, and most typically the firewalls. Firewalls open a state for each UDP packet and will be overwhelmed by the UDP flood connections very fast.

Vulnerability

A vulnerability (in computer security) is any weakness in a computer system, network, software, or any device that allows one to circumvent security measures and perform actions not intended by its developers or manufacturers. Vulnerabilities range from minor to major, with the most significant allowing for privilege escalation (unauthorized administrator or root privileges) or code execution (the running of unsigned 3rd party software). New vulnerabilities can often be discovered by the process of "fuzzing", or purposely trying to break something by attempting to give it unreasonable input values. Once some kind of crash occurs and can be analyzed, one can discover the existence of a vulnerability that may have not been previously

documented. Previously unknown vulnerabilities, known as "Zero-Day" vulnerabilities are highly sought after by hackers and developers and manufacturers alike. By using an exploit based on zero-day vulnerability, a hacker can guarantee that his or her attempt to break into a particular computer or device that possesses such vulnerability will succeed. Zero-day exploits are traded on both the black market and through legitimate middlemen between parties for anywhere from \$5,000 to \$250,000 depending on the effects of the exploit and which system they target. Where a PDF exploit might only fetch a few thousand dollars, a severe exploit targeting the latest version of Apple's mobile operating system, iOS, might fetch \$100,000 or more.

Vulnerability Scanner

A vulnerability scanner is a type of computer program used to gather information on computers and systems on a network in order to find their weaknesses. By using a vulnerability scanner tool such as nmap or unicornscan, one can determine the number of clients attached to a particular network as well as various information regarding their addresses, ports, applications and services and potential exploits that can be used against them. Some scanners offer the ability to deploy payloads for the purpose of using a found exploit, and others simply display information on network topology. Types of vulnerability scanners include: port scanners, network enumerators, network vulnerability scanners, web application security scanners, database security scanners, ERP security scanners, and computer worms (which require scanning capabilities to spread within a network).

Wireshark

Wireshark is a free cross-platform open-source network traffic capture and analysis utility. It began as a project called "Ethereal" in the late 1990s, but its name was changed to "Wireshark" in 2006 due to trademark issues. The initial code was written by Gerald Combs, a computer science graduate of the University of Missouri-Kansas City, today the Wireshark website now lists over 600 contributors. The program is GUI-based and uses pcap to capture packets, although there is also a command-line version of Wireshark called TShark with the same functionality. Wireshark essentially "understands" the formats of various types of network packets, and is able to display the header and content information of captured packets in an easy-to-read format with various filtering options. Packets can be either captured directly with Wireshark, or captured with a separate utility and later viewed within Wireshark. As a powerful (and free) network analysis tool, Wireshark has become an industry standard utility for network traffic analysis.

Zeus

Zeus is a well-known Trojan Horse that steals financial information from a user's browser using man-in-the-browser key logging and form grabbing. Additionally, Zeus installs a backdoor on the machines it infects, so these machines can become part of a botnet used for distributed denial-of-service (DDoS) attacks and other malicious activities. Zeus was first detected in 2007 when it was used to attack the United States Department of Transportation, however, it did

not become significantly widespread until March 2009. Attacks involving the use of Zeus occurred throughout 2010, including an October 2010 attack by a large organized crime ring attempting to steal over \$70M from individuals in the US with Zeus-infected computers. The FBI made over 90 arrests of suspected members in the US, and various others were arrested in the UK and Ukraine in connection with the attack. In May 2011 the source code of the version used then of Zeus (v2) was leaked, leading to various customized Zeus-based bots being created. Some of the more advanced custom bots based on the leaked code (such as Ice IX) attempted to fix many of the existing issues with Zeus rendering it even harder to detect. However, many security researchers have discovered that even the most well-known custom versions are extremely similar to the original leaked Zeus source code, and are therefore not significantly more innovative or dangerous.

Zero-Day/Zero-Minute Attack

A Zero-Day (or Zero-Minute) Attack is a type of attack that uses a previously unknown vulnerability. Because the attack is occurring before "Day 1" of the vulnerability being publicly known, it is said that the attack occurred on "Day 0" - hence the name. Zero-Day exploits are highly sought after - often bought and sold by private firms anywhere from \$5,000 to \$250,000, depending on what applications and operating systems they target - as they almost guarantee that an attacker is able to stealthily circumvent the security measures of his or her target. Private security firms aside, software vendors will also usually offer a monetary reward among other incentives to report zero-day vulnerabilities in their own software directly to them. **Zombie**

A "zombie" or "bot" is a compromised computer under the control of an attacker who often controls many other compromised machines that together make up a botnet. The term "zombie" was coined to describe such an infected computer because the computer's owner is often not aware that his or her computer is being used for malicious activities.

References

http://security.radware.com/knowledge-center/DDoSPedia/



Your Global e-Security Partner <u>www.glesec.com</u> <u>info@glesec.com</u>



inited blates

Worldwide Corporate HQ Address. 66 Witherspoon Street Princeton, NJ 08542 Tel. 609.651.4246

Panama

Central America HQ Address. Edificio Century Tower El Dorado, 12th Floor Panama City, Panama Tel. +507.836.5355

Argentina

South America HQ +54.11.5917.6120

Brazil +55.11.3711.5699

Chile +56.2938.1496

Peru +51.1708.7197

Mexico +52.55.5018.1164