

COMPLETELY PERCEPTIVE



CISO EXECUTIVE REPORT

GLESEC June 16, 2023



©2022. GLESEC. All Rights Reserved.



TLP AMBER CISO EXECUTIVE REPORT

The report includes: RISK, Cybersecurity and Operational information.

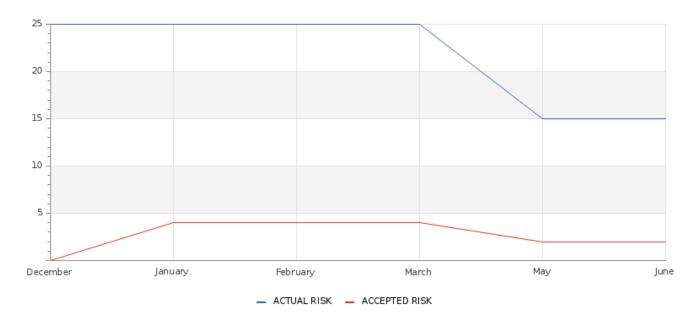
About this report

This on-demand report provides executive level information as of the state of Cybersecurity for your organization including top security indicators and performance.

RISK



Accepted & Actual Risk





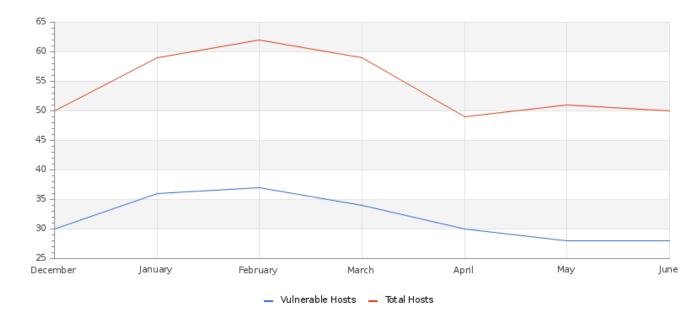


GLESEC 06/16/2023

Table of Comparison of Actual and Acceptable Risk From Current to Previous Month

| | Current Month | Previous Month |
|---------------|---------------|----------------|
| Actual Risk | 15 | 12 |
| Accepted Risk | 2 | 2 |
| | | |

VULNERABILITY



Hosts & Vulnerable Hosts In Last 6 Months



GLESEC 06/16/2023

Total Vulnerability Counts In Current & Previous Month

| | Current Month | Previous Month |
|--------------------------------|---------------|----------------|
| Hosts Baselined | 57 | 57 |
| Hosts Discovered | 49 | 46 |
| Vulnerable Hosts | 27 | 24 |
| Critical Vulnerabilities Count | 0 | 4 |
| High Vulnerabilities Count | 3 | 2 |
| Medium Vulnerabilities Count | 86 | 89 |
| Low Vulnerabilities Count | 12 | 6 |
| Phishing Score | 0 | 0 |
| Email Gateway Score | 10 | 11 |
| Web Application Firewall Score | 25 | 26 |
| Web Gateway Score | 52 | 54 |
| Endpoint Score | 17 | 24 |
| Hopper Score | 0 | 0 |
| DLP Score | 79 | 79 |

Vulnerability Metric

15%

THREATS

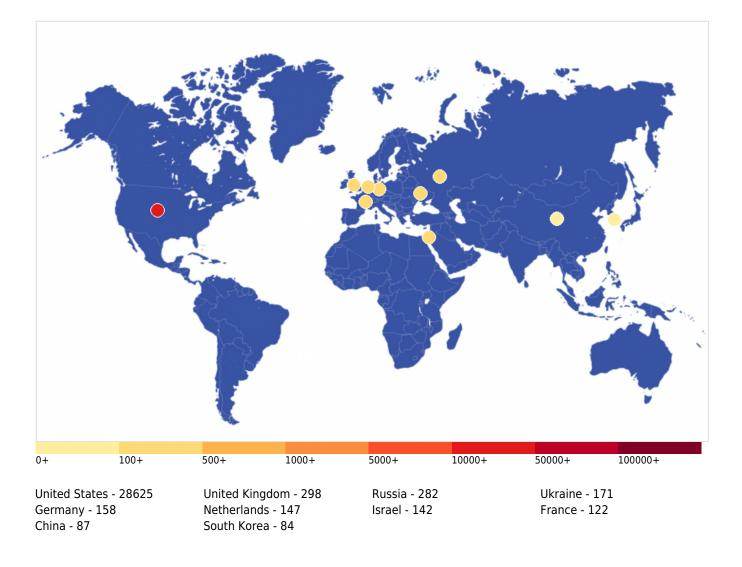
Critical Attacks Per Country In Past Week





CISO EXECUTIVE REPORT GLESEC 06/16/2023



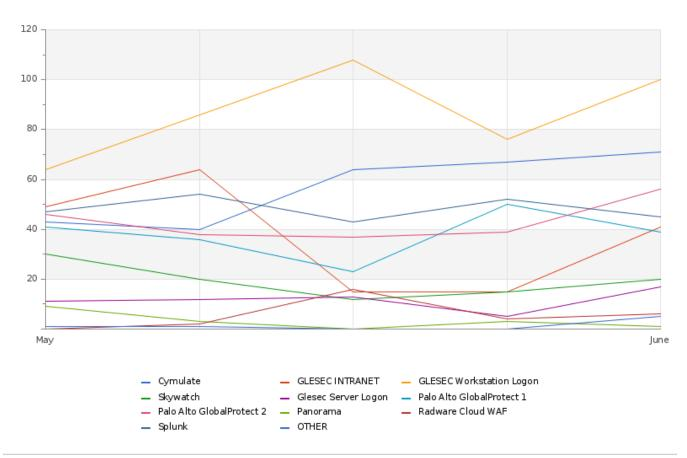






GLESEC 06/16/2023

Total Number of Successful MFA authentications per application

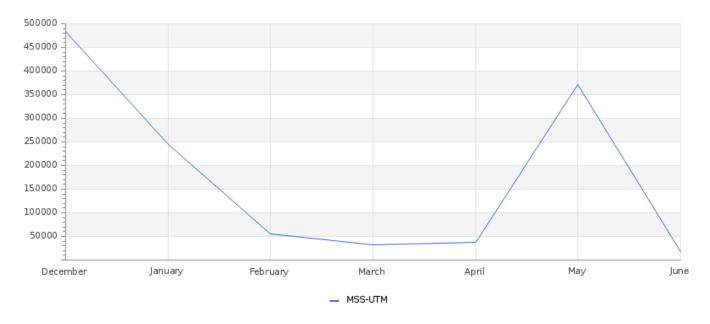




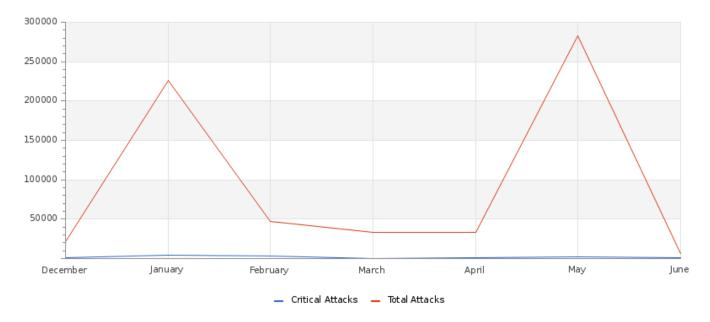


GLESEC 06/16/2023

Total Attacks Successfully Blocked Per Service



Attacks Successfully Blocked by Severity







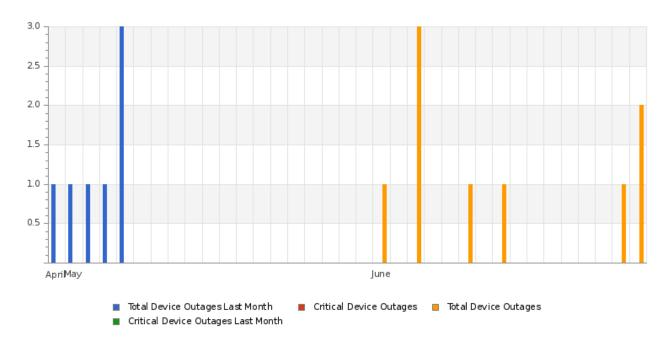


GLESEC 06/16/2023

System Availability and Performance in current & previous month

| | Current Month | Previous Month |
|-----------------------|---------------|----------------|
| Total Down Devices | 9 | 7 |
| Critical Down Devices | 0 | 0 |
| | | |

Histogram of Total and Critical Device Outages



Total and Critical Attacks Successfully Blocked by Security Layer and Department

| MSS-UTM | MSS-DDOS | MSS-DLP | MSS-EDR |
|---------|----------|---------|---------|
| 1,058 | 0 | 0 | 25,286 |
| | | | |



GLESEC 06/16/2023



OPERATIONAL

Notable Events Active For The Past 30 Days

| Notable Event Type | How Many # |
|-----------------------------------|------------|
| BAS Immediate Threat | 41 |
| Monitoring Event for SPLUNK CLOUD | 2 |
| FW Alerts | 5 |
| BAS DLP | 3 |
| BAS Endpoint Security | 1 |
| BAS Web Security | 4 |
| Non Baselined Discovered System | 2 |
| Change in Systems Performance | 2 |

TLP:AMBER = Limited disclosure, restricted to participants' organizations. Sources may use TLP:AMBER when information requires support to be effectively acted upon, yet carries risks to privacy, reputation, or operations if shared outside of the organizations involved. Recipients may only share TLP:AMBER information with members of their own organization, and with clients or customers who need to know the information to protect themselves or prevent further harm. **Sources are at liberty to specify additional intended limits of the sharing: these must be adhered to.**





COMPLETELY PERCEPTIVE



CISO EXECUTIVE REPORT

HOW CAN WE HELP?

Contact us today for more information on our services and security solutions.

